FY 2024 General Fund Analysis and Treasurer's Monthly Reports September 18, 2023



For the Month Ending August 31, 2023

Prepared by: Karen Ervin Treasurer/CFO

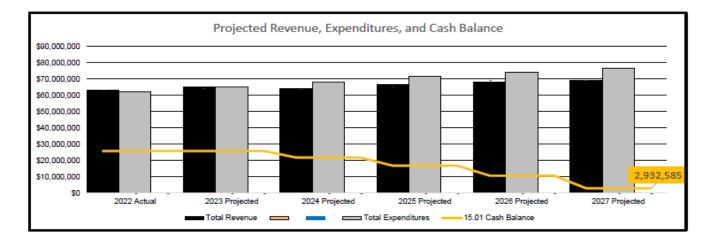
SECTION I

Five Year Forecast (May 31, 2023) General Fund Variance Analysis: Cash, Revenue, & Expenditure



Five-Year Forecast (FY 2023 - FY 2027)

LEBANON CITY SCHOOL DISTRICT - WARREN COUNTY



May,2023

Forecast Summary

Lebanon City School District

Note: Cash balance (Line 7.020) plus any existing levy modeled as renewed or new during the forecast.

Financial Forecast	Fiscal Year	Fiscal Year	Fiscal Year	Fiscal Year	Fiscal Year
	2023	2024	2025	2026	2027
Beginning Balance (Line 7.010) Plus Renewal/New Levies Modeled	25,832,646	25,861,233	21,790,982	16,767,880	10,758,299
+ Revenue	65,170,006	64,245,165	66,581,520	68,367,113	68,998,536
+ Proposed Renew/Replacement Levies	-	-	-	-	-
+ Proposed New Levies	-	-	-	-	-
- Expenditures	(65,141,419)	(68,315,417)	(71,604,622)	(74,376,694)	(76,824,250
= Revenue Surplus or Deficit	28,587	(4,070,251)	(5,023,102)	(6,009,581)	(7,825,714
Line 7.020 Ending Balance with renewal/new levies	25,861,233	21,790,982	16,767,880	10,758,299	2,932,585

Analysis Without Renewal Levies Included:

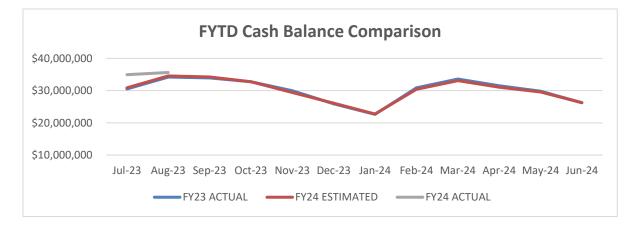
Analysis Michold Heneral Certes included.					
Revenue Surplus or Deficit w/o Levies	28,587	(4,070,251)	(5,023,102)	(6,009,581)	(7,825,714)
Ending Balance w/o Levies	25,861,233	21,790,982	16,767,880	10,758,299	2,932,585

COMPARISON OF CASH BALANCES August 31, 2023

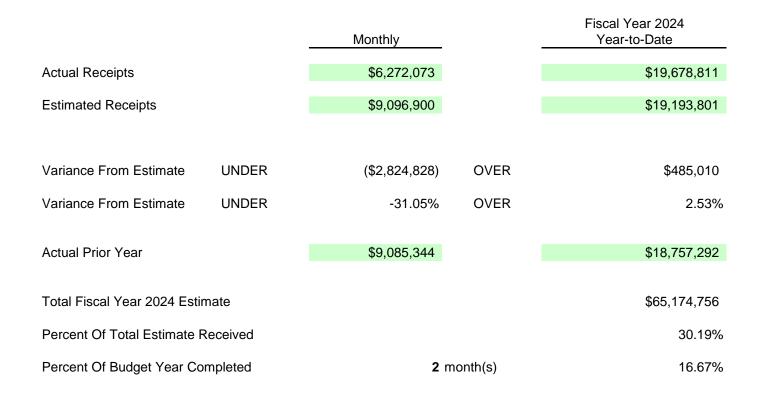
Actual Cash Balance		\$35,630,422
Estimated Cash Balance		\$34,557,335
Variance From Estimate	OVER	\$1,073,087
Percent Variance From Estimate	OVER	3.11%
Previous Year Cash Balance		\$34,208,195
Current Encumbrances		\$3,499,601
Current Unencumbered Cash Balance		\$32,130,821
Current Days of Operating Cash (based on Unend	cumbered Cash Balance)	180.04
Estimated Fiscal Year End Days of Operating Cas	sh	147.10
Minimum General Fund Cash Balance Threshold	36.50	
Future Goal for General Fund Cash Balance per I	Fiscal Policy	120.00

DESCRIPTION: General Fund cash balance as projected on 5-year financial forecast. Actual cash balance to determine number of days of operating cash.

COMMENTS: Cash balance is higher than projected within the forecast due primarily to increased property tax collection during July.

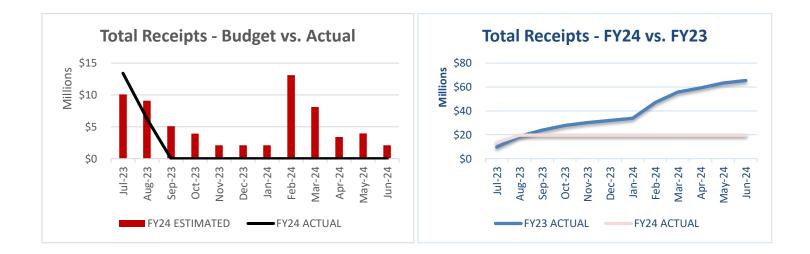


COMPARISON OF TOTAL RECEIPTS August 31, 2023



DESCRIPTION: This category consists of all General Fund revenues contained within this report.

COMMENTS: Total receipts are trending in line with the forecast.

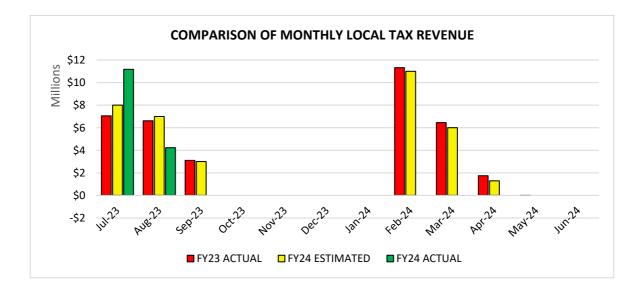


COMPARISON OF LOCAL TAXES August 31, 2023

	Monthly		Fiscal Year 2024 Year-to-Date
Actual Tax Receipts	\$4,228,000		\$15,402,000
Estimated Tax Receipts	\$7,000,000		\$15,000,000
Variance From Estimate UNDER	(\$2,772,000)	OVER	\$402,000
Variance From Estimate UNDER	-39.60%	OVER	2.68%
Actual Prior Year	\$6,612,879		\$13,672,879
Total Fiscal Year 2024 Estimate			\$36,295,770
Percent Of Total Estimate Received			42.43%
Percent Of Budget Year Completed	2	month(s)	16.67%

DESCRIPTION: This category consists of real and personal property taxes. Real property taxes are received in September and April with advances being available the two months prior to settlement. Personal Property taxes are received in October and June.

COMMENTS: Total receipts are trending in line with the forecast.

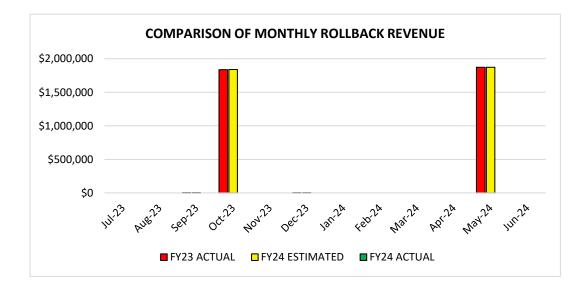


COMPARISON OF STATE ROLLBACK August 31, 2023

		Monthly			Fiscal Year 2024 Year-to-Date
Actual State Receipts			\$0		\$0
Estimated State Receipts			\$0		\$0
Variance From Estimate	OVER		\$0	OVER	\$0
Variance From Estimate	OVER	#DIV/0!		OVER	#DIV/0!
			·		
Actual Prior Year			\$0		\$0
Total Fiscal Year 2024 Estimate					\$3,716,182
Percent Of Total Estimate Received					0.00%
Percent Of Budget Year Completed			2 r	month(s)	16.67%

DESCRIPTION: This category consists of homestead/rollback and \$10,000 exemptions received once for the \$10,000 exemption. Rollback is paid by the State of Ohio around November and May.

COMMENTS: Total receipts are trending in line with the forecast.

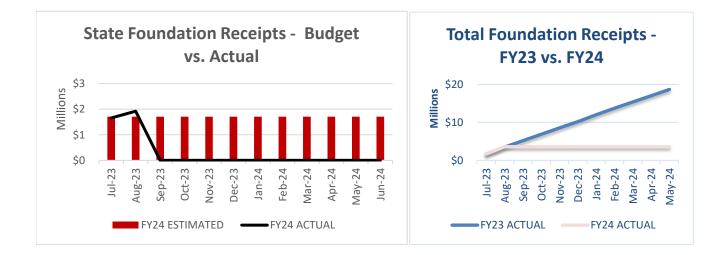


COMPARISON OF STATE FOUNDATION August 31, 2023

		Monthly		Fiscal Year 2024 Year-to-Date
Actual State Receipts		\$1,919,773		\$3,579,034
Estimated State Receipts		\$1,707,834		\$3,415,668
Variance From Estimate	OVER	\$211,939	OVER	\$163,366
Variance From Estimate	OVER	12.41%	OVER	4.78%
Actual Prior Year		\$1,845,283		\$3,504,938
Total Fiscal Year 2024 Estimate				\$20,494,007
Percent Of Total Estimate Rece	ived			17.46%
Percent Of Budget Year Comple	eted	2 1	month(s)	16.67%

DESCRIPTION: This category consists of unrestricted and restricted state aid.

COMMENTS: Total receipts are trending higher than projected in the forecast. The new Budget Bill signed by the Ohio Governor approved changes to the State funding formula. We will continue to see changes through October.

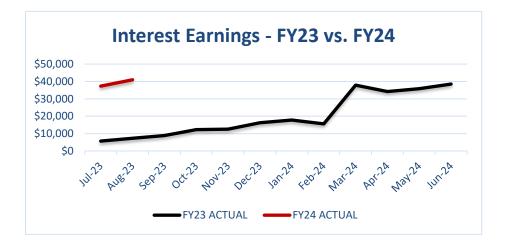


COMPARISON OF INTEREST EARNINGS August 31, 2023

		Monthly		Fiscal Year 2024 Year-to-Date
Actual Interest Receipts		\$40,979		\$78,293
Estimated Interest Receipts		\$17,500		\$35,000
Variance From Estimate	OVER	\$23,479	OVER	\$43,293
Variance From Estimate	OVER	134.16%	OVER	123.69%
Actual Prior Year		\$7,266		\$12,937
		ψ1,200		ψ12,307
Total Fiscal Year 2024 Estimate				\$210,000
Percent Of Total Estimate Receive	ed			37.28%
Percent Of Budget Year Complete	ed	2	month(s)	16.67%

DESCRIPTION: This category consists of investment income. Currently, all interest is posted in the current month of receiving it.

COMMENTS: Total receipts are trending more than the forecast, but the amount of the variance is minimal compared to total receipts. We expect interest earnings to be highly improved this year, so we will need to adjust the forecast in November accordingly.

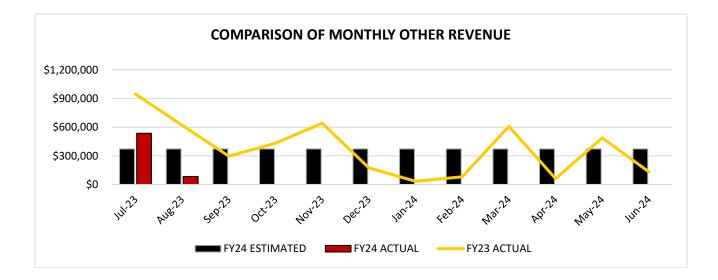


COMPARISON OF OTHER REVENUES August 31, 2023

		Monthly		Fiscal Year 2024 Year-to-Date
Actual Other Receipts		\$83,321		\$619,484
Estimated Other Receipts		\$371,566		\$743,133
Variance From Estimate	UNDER	(\$288,245)	UNDER	(\$123,649)
Variance From Estimate	UNDER	-77.58%	UNDER	-16.64%
Actual Prior Year		\$619,916		\$1,566,538
Total Fiscal Year 2024 Estimate				\$4,458,797
Percent Of Total Estimate Receive	ed			13.89%
Percent Of Budget Year Complete	d	2 r	nonth(s)	16.67%

DESCRIPTION: This category consists of advances-in, transfers-in, notes received, other state sources, tuition, rent, sale of assets, and other miscellaneous revenues.

COMMENTS: Total receipts are trending less than projected in the forecast. This is primarily due to the timing of collections and the change in procedure with advances. We will continue to monitor this area and adjust the five-year forecast accordingly.

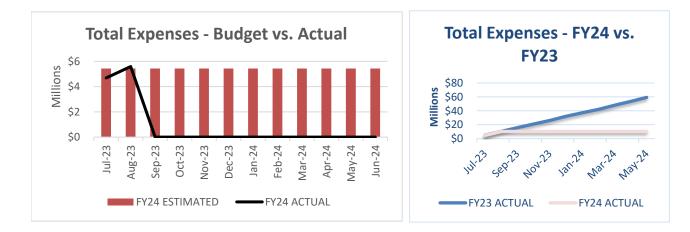


COMPARISON OF TOTAL EXPENDITURES August 31, 2023

		Monthly		Fiscal Year 2024 Year-to-Date
Actual Expenditures		\$5,588,023		\$10,268,827
Estimated Expenditures		\$5,428,452		\$10,856,904
Variance From Estimate	OVER	\$159,571	UNDER	(\$588,077)
Variance From Estimate	OVER	2.94%	UNDER	-5.42%
Actual Prior Year		\$5,392,985		\$10,381,743
Total Fiscal Year 2024 Estima	ate			\$65,141,419
Percent Of Total Estimate Sp	ent			15.76%
Percent Of Budget Year Com	pleted	2	month(s)	16.67%

DESCRIPTION: This category consists of all expenditures contained within this report.

COMMENTS: FYTD expenditures are trending less than the forecast. This is primarily related to wages and purchased services.

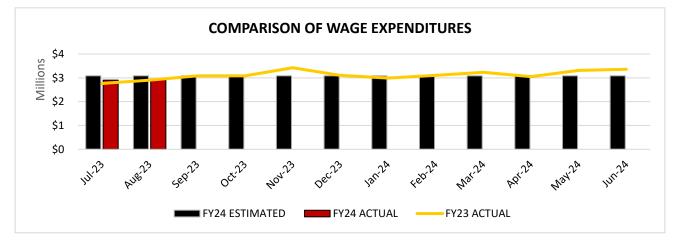


COMPARISON OF WAGE EXPENDITURES August 31, 2023

		Monthly		Fiscal Year 2024 Year-to-Date
Actual Wage Expenditures		\$2,949,764		\$5,853,437
Estimated Wage Expenditures		\$3,085,827		\$6,171,654
Variance From Estimate	UNDER	(\$136,063)	UNDER	(\$318,217)
Variance From Estimate	UNDER	-4.41%	UNDER	-5.16%
Actual Prior Year		\$2,899,992		\$5,664,531
Total Fiscal Year 2024 Estimate				\$37,029,929
Percent Of Total Estimate Spent				15.81%
Percent Of Budget Year Complete	ed	2 r	month(s)	16.67%
Percent of Wage Expenditures to Revenues				29.74%
Percent of Wage Expenditures to Total Expenditures				57.00%
Total Percent of Wages & Fringes	to Expenditur	es		82.27%

DESCRIPTION: This category consists of regular wages, substitute wages, and supplementals, etc.

COMMENTS: FYTD expenditures are trending lower than the forecast. We anticipate that this will catch up as supplementals, stipends, etc. are paid throughout the year, but we will continue to monitor.

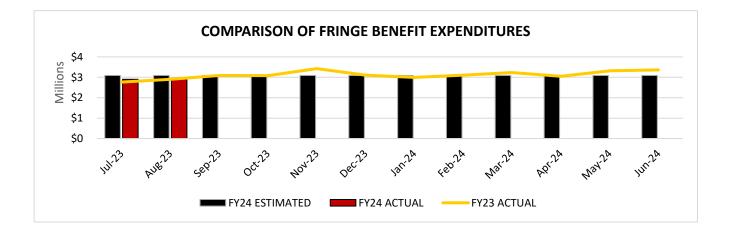


COMPARISON OF FRINGE BENEFIT EXPENDITURES August 31, 2023

	-	Monthly		Fiscal Year 2024 Year-to-Date
Actual Fringe Benefit Expenditures		\$1,239,104	\$2,594,814	
Estimated Fringe Benefit Expenditures		\$1,272,779		\$2,545,558
Variance From Estimate	UNDER	(\$33,675)	OVER	\$49,256
Variance From Estimate	UNDER	-2.65%	OVER	1.93%
Actual Prior Year		\$1,228,339		\$3,121,145
Total Fiscal Year 2024 Estimate				\$15,273,345
Percent Of Total Estimate Spent	:			16.99%
Percent Of Budget Year Comple	ted	2	month(s)	16.67%
Percent of Fringe Benefits to Re Total Percent of Wages & Fringe				13.19% 42.93%
Percent of Fringe Benefits to Total Expenditures				25.27%
Total Percent of Wages & Fringe	es to Expenditure	S		82.27%

DESCRIPTION: This category consists of employee insurance programs, retirement, Medicare, etc.

COMMENTS: FYTD expenditures are trending in line with the forecast.

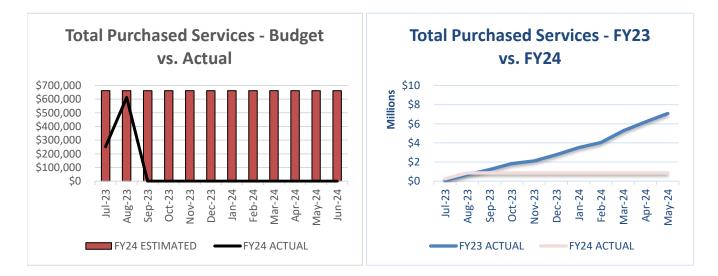


COMPARISON OF PURCHASED SERVICE EXPENDITURES August 31, 2023

		Monthly		Fiscal Year 2024 Year-to-Date
Actual Service Expenditures		\$612,354		\$864,375
Estimated Service Expenditures		\$662,183		\$1,324,366
Variance From Estimate	UNDER	(\$49,829)	UNDER	(\$459,992)
Variance From Estimate	UNDER	-7.53%	UNDER	-34.73%
Actual Prior Year		\$581,788		\$673,603
Total Finant Van 2024 Fatimata				\$7.04C.400
Total Fiscal Year 2024 Estimate				\$7,946,190
Percent Of Total Estimate Spent				10.88%
Percent Of Budget Year Completed		2	month(s)	16.67%

DESCRIPTION: This category consists of contract services, utilities, lease purchase costs, repairs, etc.

COMMENTS: FYTD expenditures are trending lower than the forecast. Invoices for purchased services typically occur during specific times of the year, but are generally unpredictable. We saw this same trend last year at this time.

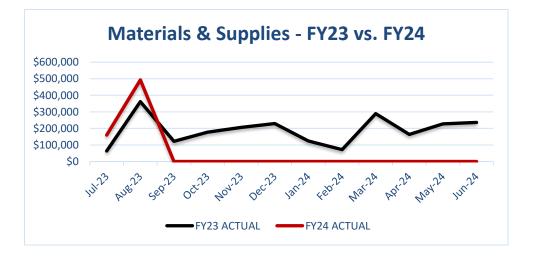


COMPARISON OF SUPPLIES & MATERIAL EXPENDITURES August 31, 2023

		Monthly		Fiscal Year 2024 Year-to-Date
Actual Material Expenditures		\$493,129		\$652,654
Estimated Material Expenditures		\$194,369		\$388,738
Variance From Estimate	OVER	\$298,760	OVER	\$263,916
Variance From Estimate	OVER	153.71%	OVER	67.89%
Actual Prior Year		\$361,539		\$424,914
Total Fiscal Year 2024 Estimate				\$2,332,425
Percent Of Total Estimate Spent				27.98%
Percent Of Budget Year Completed		2	16.67%	

DESCRIPTION: This category consists of office supplies and instructional supplies.

COMMENTS: FYTD expenditures are trending more than the forecast. Last month, these expenses were less than anticipated. We are seeing a shift in spending based on need here at the start of the new school year.

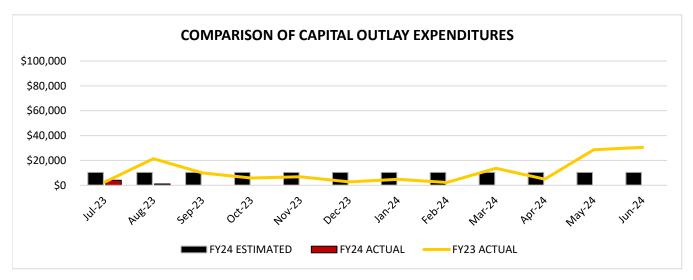


COMPARISON OF EQUIPMENT & CAPITAL EXPENDITURES August 31, 2023

		Monthly		Fiscal Year 2024 Year-to-Date
Actual Equipment Expenditures		\$1,042		\$5,072
Estimated Equipment Expenditures		\$10,302		\$20,604
Variance From Estimate	UNDER	(\$9,260)	UNDER	(\$15,532)
Variance From Estimate	UNDER	-89.89%	UNDER	-75.39%
		\$ 04,007		\$20,000
Actual Prior Year		\$21,387		\$23,906
Total Fiscal Year 2024 Estimate				\$123,623
Percent Of Total Estimate Spent				4.10%
Percent Of Budget Year Completed		2	month(s)	16.67%

DESCRIPTION: This category consists of new and replacement equipment, and capital outlay.

COMMENTS: FYTD expenditures are trending less than anticipated. Capital expenditures typically occur in specific months based on need, and they are difficult to predict. However, the total dollar variance is insignificant compared to all other expenditures.

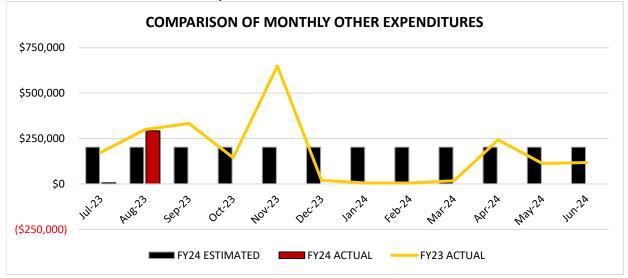


COMPARISON OF ALL OTHER EXPENDITURES August 31, 2023

		Monthly		Fiscal Year 2024 Year-to-Date
Actual Other Expenditures		\$292,631		\$298,476
Estimated Other Expenditures		\$202,992		\$405,984
Variance From Estimate	OVER	\$89,639	UNDER	(\$107,508)
Variance From Estimate	OVER	44.16%	UNDER	-26.48%
Actual Prior Year		\$299,939		\$473,644
		¢_00,000		¢ 0,0
Total Fiscal Year 2024 Estima	te			\$2,435,907
Percent Of Total Estimate Spe	ent			12.25%
Percent Of Budget Year Comp	oleted	2	month(s)	16.67%

DESCRIPTION: This category consists of advances, transfers, contingencies, auditor/treasurer fees, county board deductions, etc.

COMMENTS: FYTD expenditures are less than anticipated. This category is volatile, highly dependent upon time of the year. As shown below, this trend was similar at the same time last year.



SECTION II

Fiscal Policy



Fiscal Policy



1. Structurally Balanced Budget

The annual Operating Budget will be structurally balanced throughout the budget process. Recurring revenues will equal or exceed recurring expenditures in both the proposed and adopted Operating Budgets. If a structural imbalance occurs, a plan will be developed by the Superintendent and Treasurer to bring the budget back into structural balance.

2. Report on How the Budget Is Balanced

The District Superintendent and Treasurer shall report to the Board on how the budget is balanced with a concise narrative, and if the budget is not in balance, the Superintendent and Treasurer will clearly delineate why and present a plan of options for corrective action within 90 days of the initial report.

3. General Fund Balance

The District shall maintain a General Fund Balance as follows:

• An unencumbered operating reserve equivalent to 10% (36.5 days of operating cash) or more of the General Fund's annual expenditure budget at fiscal year-end.

• The District will also only expend up to 100% of the District's annual available resources minus the prior year's reserve without board approval until an unencumbered operating reserve of 20% is met.

4. Use of One-Time Resources

Once the General Fund budget is brought into structural balance, one-time resources such as proceeds from asset sales, debt refinancing, one-time grants, revenue windfalls, budget savings, and similar non-recurring revenues shall not be used for current or new operating expenses. Appropriate uses of one-time resources include establishing and rebuilding emergency and operating reserves, early retirement of debt, capital expenditures and other non-recurring expenditures.

5. Accounting and Financial Reporting

The District will conform to generally accepted accounting principles as promulgated by Government Account Standards Board (GASB) and the Government Finance Officers Association (GFOA). Reporting will include the following:

• Interim Financial Reports: The Treasurer will prepare monthly financial reports for the Board of Education that analyze and evaluate the District's financial performance based upon the District's spending plan which is a month by month breakdown of anticipated revenues and expenditures for the entire fiscal year.

• Red Flag Exceptions: The Treasurer shall advise the Board of Education of significant negative or positive financial information as soon as he or she becomes aware of it and assesses the impact of the financial information on the District's financial situation.

6. Grants

District Staff will identify, apply for and effectively administer federal, state, local and other grants, which address the District's priorities and policy objectives and provide a positive cost benefit to the District, as determined by the Superintendent or his/her designee.

7. Financial Planning

The District shall develop a long-range financial plan that forecasts General Fund expenditures and revenues, which will include three years of history and five years of projections. The long-range financial plan will be updated and filed with the State of Ohio before every May 31st and October 31st. As part of the budget process, the Treasurer will advise the Board of potential long-range positive and negative trends along with an executive summary of those trends. The long-range financial plan should include an analysis of such factors as:

- State Revenue and Expenditure Impacts
- Legislative Issues Passed and Pending
- Real Estate Development Commercial and Residential
- Demographic Changes Effecting Student Population
- And Other Indicators Affecting Funding and Expenditures

8. General Obligation Debt Limits

In keeping with the policy of fiscal responsibility, the District will stay within the General Assemblies debt limitations of nine percent of its tax valuation, except where allowed by law.

9. Policy Annual Review

Each fiscal year, the District's Community Audit Advisory Committee (CAAC) will review/revise this policy and make recommendations to the Board of Education for adoption.

SECTION III

Cash Summary Report (all funds) Disbursement Summary Report Lebanon CSD Bank Reconciliation Report Lebanon CSD Payroll Reconciliation Report Lebanon CSD Investment Report Lebanon CSD Interest Earnings Report



Full Account Code	Description	Initial Cash	MTD Received	FYTD Received	MTD Expended	FYTD Expended	Fund Balance	Encumbrance	Unencumbered Balance
001-0000	General Fund	\$ 26,220,438.33	\$ 6,272,072.59	\$ 19,678,811.17	\$ 5,588,022.63	\$ 10,268,827.09	\$ 35,630,422.41	\$ 3,499,601.45	\$ 32,130,820.96
002-0000	Bond Retirement Fund	9,421,830.08	642.26	1,261.50	0.00	0.00	9,423,091.58	2,093,475.00	7,329,616.58
003-9008	Lebanon Athletic Facilities Improvements	2,594,312.96	2,988.18	6,523.74	2,667.50	2,667.50	2,598,169.20	8,302.50	2,589,866.70
003-9099	Capital Projects Fund	3,743,172.58	2,611.33	5,026.86	813,888.07	865,857.24	2,882,342.20	1,878,513.61	1,003,828.59
004-9000	Building Fund	45,248.18	52.17	113.83	0.00	0.00	45,362.01	0.00	45,362.01
004-9001	Energy Conservation Fund	9,994.32	0.00	0.00	0.00	0.00	9,994.32	0.00	9,994.32
004-9002	2013 Building Fund LFI	324,393.01	0.00	0.00	0.00	0.00	324,393.01	34,572.16	289,820.85
004-9003	Building Fund/LFI Interest	(5,197.71)	0.00	0.00	0.00	0.00	(5,197.71)	40,956.31	(46,154.02)
006-0000	Cafeteria Fund	881,710.19	77,427.13	81,190.96	138,697.99	206,228.73	756,672.42	192,944.23	563,728.19
007-9003	Lebanon CSD Administration Scholarship Fund	1,389.82	45.78	89.93	0.00	0.00	1,479.75	0.00	1,479.75
007-9006	Dennis Barr Jeffery Memorial Scholarship Fund	306.62	10.10	19.84	0.00	0.00	326.46	0.00	326.46
007-9007	Audrey Aileen Kite Scholarship Fund	135,608.39	0.00	0.00	0.00	0.00	135,608.39	0.00	135,608.39
007-9009	Jarod Bennett Memorial Fund	576.01	18.97	37.00	0.00	0.00	613.01	0.00	613.01
007-9013	Donald L. Palmer Scholarship Fund	8,446.54	278.23	546.58	0.00	0.00	8,993.12	0.00	8,993.12
007-9017	Diversity and Achievement Scholarship	527.17	17.37	34.12	0.00	0.00	561.29	0.00	561.29
007-9019	Gloria Taylor Memorial Scholarship	12,346.28	406.69	798.93	0.00	0.00	13,145.21	0.00	13,145.21
007-9020	Misc. Scholarships	1,000.00	0.00	0.00	0.00	0.00	1,000.00	0.00	1,000.00
007-9100	Molly McCool Memorial Scholarship Fund	229.52	7.56	14.86	0.00	0.00	244.38	0.00	244.38
007-9101	Rosalee Satchell/Domino's Pizza Scholar. Fund	7,485.46	0.00	0.00	0.00	0.00	7,485.46	0.00	7,485.46
008-0000	Louisa Jurey Wright Scholarship Fund	15,278.74	71.40	140.24	0.00	0.00	15,418.98	0.00	15,418.98
008-9001	Michael Rourke Scholarship Fund		16.33	32.08	0.00	0.00	3,527.05	0.00	3,527.05
008-9002	Friends of Academics Scholarship Fund	100,900.71	471.52	926.14	0.00	0.00	101,826.85	0.00	101,826.85
008-9004	Ron LeFeber Memorial Scholarship Fund	6,663.65	31.14	61.16	0.00	0.00	6,724.81	0.00	6,724.81
009-9004	LJHS USS Fund	5,313.08	20,431.09	20,545.09	10,700.03	10,700.03	15,158.14	5,982.23	9,175.91
009-9005	LHS USS Fund	208,691.20	86,462.88	100,543.18	68,265.38	84,297.56	224,936.82	62,565.78	162,371.04
009-9006	Bowman USS Fund	130.64	25,663.50	25,782.50	30,871.90	33,628.64	(7,715.50)	3,210.66	(10,926.16)
009-9007	Berry USS Fund	2,225.37	12,841.75	12,987.25	11,947.74	11,947.74	3,264.88	11,284.86	(8,019.98)
009-9008	Donovan USS Fund	12,058.28	17,288.00	17,494.00	9,962.42	9,962.42	19,589.86	7,157.66	12,432.20
009-9009	Art USS Fund	0.00	8,522.38	8,592.13	0.00	7,423.20	1,168.93	0.00	1,168.93
009-9010	Math Grades 6-8 USS	0.00	8,085.00	8,179.50	0.00	94,922.40	(86,742.90)	0.00	(86,742.90)
009-9011	Virtual Learning Supplies	7,393.10	0.00	0.00	0.00	0.00	7,393.10	0.00	7,393.10
010-9000	Classroom Facilities Project State Share		0.00	0.00	0.00	0.00	(421,796.98)	353,877.73	(775,674.71)
010-9001	Classroom Facilities Project Local	(57,509.28)	0.00	0.00	0.00	0.00	(57,509.28)	195,897.57	(253,406.85)

Full Account Code	Description	Initial Cash	MTD Received	FYTD Received	MTD Expended	FYTD Expended	Fund Balance	Encumbrance	Unencumbered Balance
	Share						,		
010-9900	Classroom Facilities State Share/Interest	\$ 332,522.22	\$ 0.00	\$ 0.00	\$ 0.00	\$ 0.00	\$ 332,522.22	\$ 0.00	\$ 332,522.22
010-9901	Classroom Facilities Local Share/Interest	984,212.46	65,447.20	182,756.88	0.00	0.00	1,166,969.34	0.00	1,166,969.34
018-9000	LJHS Neediest Kids of All	514.94	400.00	400.00	0.00	0.00	914.94	0.00	914.94
018-9001	Bowman Neediest Kids of All	7.93	1,500.00	1,500.00	0.00	0.00	1,507.93	500.00	1,007.93
018-9002	LJHS Morning Market	6,473.03	0.00	0.00	0.00	0.00	6,473.03	0.00	6,473.03
018-9003	Donovan Neediest Kids of All	831.68	2,000.00	2,000.00	0.00	0.00	2,831.68	1,000.00	1,831.68
018-9005	Berry Neediest Kids of All	15.27	1,000.00	1,000.00	0.00	0.00	1,015.27	1,000.00	15.27
018-9007	LJHS Teachers' Lounge	1,261.67	0.00	0.00	0.00	0.00	1,261.67	0.00	1,261.67
018-9010	Transportation Dept's Lounge	279.39	0.00	0.00	0.00	0.00	279.39	0.00	279.39
018-9011	Donovan Media Center	9,264.25	0.00	0.00	0.00	0.00	9,264.25	0.00	9,264.25
018-9013	Bowman Media Center	8,544.27	30.00	30.00	956.15	956.15	7,618.12	0.00	7,618.12
018-9015	LJHS Building Fund	18,411.85	752.00	752.00	1,575.77	1,575.77	17,588.08	6,664.97	10,923.11
018-9016	Camp Joy (Berry)	11,488.75	0.00	0.00	0.00	0.00	11,488.75	0.00	11,488.75
018-9019	Donovan Building Fund	5,988.71	0.00	0.00	5,374.52	5,374.52	614.19	3,616.07	(3,001.88)
018-9021	Bowman Building Fund - Student	26,641.73	0.00	0.00	4,412.67	4,412.67	22,229.06	5,187.83	17,041.23
018-9023	Berry Building Fund	9,258.99	20.88	20.88	2,770.12	3,659.03	5,620.84	2,316.66	3,304.18
018-9024	LHS Building Fund	9,268.81	355.00	555.48	1,340.36	1,388.36	8,435.93	5,567.64	2,868.29
018-9025	LHS Bridges	293.19	0.00	0.00	0.00	0.00	293.19	0.00	293.19
018-9027	LJHS Media Center	2,011.76	0.00	0.00	0.00	0.00	2,011.76	0.00	2,011.76
018-9028	Berry Media Center	2,575.23	0.00	0.00	0.00	0.00	2,575.23	0.00	2,575.23
018-9029	Ticket Sales Fund	6.48	0.00	0.00	0.00	6.48	0.00	1,000.00	(1,000.00)
018-9032	LJHS - Red Ticket Program	2,000.00	0.00	0.00	0.00	0.00	2,000.00	1,000.00	1,000.00
019-9002	Making Middle Schools Work Grant	315.00	0.00	0.00	0.00	0.00	315.00	0.00	315.00
019-9003	Greater Cincy Foundation Grant Learning Links	5.06	0.00	0.00	0.00	0.00	5.06	0.00	5.06
019-9005	Greater Cincy Foundation Grant Learning Links	12.18	0.00	0.00	0.00	0.00	12.18	0.00	12.18
019-9006	Warren County Board of Dev Disabilites Grant	4,739.92	0.00	0.00	5,223.27	5,223.27	(483.35)	0.00	(483.35)
019-9008	Donovan Economics Program Fund	107.24	0.00	0.00	0.00	0.00	107.24	0.00	107.24
019-9013	Marth Holden Jennings Grant - McAndrews	4,811.25	0.00	0.00	0.00	0.00	4,811.25	0.00	4,811.25
019-9014	Morning Movers Grant	73.33	0.00	0.00	0.00	0.00	73.33	0.00	73.33
019-9019	Virginia Hamilton Grant	6.06	0.00	0.00	6.64	6.64	(0.58)	0.00	(0.58)
019-9020	LEARNING LINKS GRANT - SENSORY BREAKS LHS	12.21	0.00	0.00	0.00	0.00	12.21	0.00	12.21
019-9022	Hope Squad, Suicide Prevention Grant	283.39	0.00	0.00	0.00	0.00	283.39	0.00	283.39
019-9027	High Schools That Work Mini Grant - LJHS	625.03	0.00	0.00	0.00	0.00	625.03	0.00	625.03

Full Account Code	Description	Initial Cash	MTD Received	FYTD Received	MTD Expended	FYTD Expended	Fund Balance	Encumbrance	Unencumbered Balance
019-9028	Learning Links Grant - Career Tech	\$ 1,296.00	\$ 0.00	\$ 0.00	\$ 0.00	\$ 0.00	\$ 1,296.00	\$ 0.00	\$ 1,296.00
019-9029	High Schools That Work Mini Grant - LHS	1,000.00	0.00	0.00	0.00	0.00	1,000.00	0.00	1,000.00
034-0000	Classroom Facilities Maintenance .5 Mill	773,746.16	819.75	1,859.25	62,849.00	62,849.00	712,756.41	89,880.00	622,876.41
200-9000	Junior Council on World Affairs	1,339.06	0.00	0.00	0.00	0.00	1,339.06	0.00	1,339.06
200-9001	LHS Art Club	164.94	0.00	0.00	0.00	0.00	164.94	0.00	164.94
200-9003	LHS Drama Club	11,123.49	0.00	0.00	0.00	0.00	11,123.49	0.00	11,123.49
200-9004	LHS French Club	362.22	0.00	0.00	0.00	0.00	362.22	0.00	362.22
200-9005	LHS Spanish Club	748.08	0.00	0.00	0.00	0.00	748.08	0.00	748.08
200-9006	LHS FCCLA	4,432.33	0.00	0.00	0.00	0.00	4,432.33	0.00	4,432.33
200-9007	FBLA	2,473.40	0.00	0.00	0.00	0.00	2,473.40	0.00	2,473.40
200-9008	LHS National Honor Society	3,868.45	0.00	0.00	385.00	385.00	3,483.45	0.00	3,483.45
200-9011	LHS Recording Club	1,061.89	0.00	0.00	0.00	0.00	1,061.89	0.00	1,061.89
200-9012	AFJROTC	8,960.67	595.00	595.00	209.95	209.95	9,345.72	1,191.72	8,154.00
200-9013	LJHS Student Council	9,103.38	0.00	0.00	0.00	0.00	9,103.38	0.00	9,103.38
200-9016	LHS Student Council	24,098.31	0.00	8,531.94	450.48	689.51	31,940.74	8,208.39	23,732.35
200-9017	LJHS Warrior Pride Yearbook	14,824.20	0.00	0.00	(158.88)	(158.88)	14,983.08	200.00	14,783.08
200-9025	Key Club	1,592.77	0.00	0.00	0.00	0.00	1,592.77	200.00	1,392.77
200-9027	LHS Outdoor Adventure Club	1,900.62	0.00	0.00	0.00	0.00	1,900.62	0.00	1,900.62
200-9029	LHS Yearbook	27,469.25	0.00	0.00	0.00	0.00	27,469.25	78.00	27,391.25
200-9030	LJHS Newspaper	1,635.87	0.00	0.00	0.00	0.00	1,635.87	0.00	1,635.87
200-9032	LHS Ecology Club	393.22	0.00	0.00	0.00	0.00	393.22	0.00	393.22
200-9033	LHS Science Olympiad Fund	(203.46)	38.92	38.92	0.00	0.00	(164.54)	0.00	(164.54)
200-9035	LJHS Drama Club	31,852.62	0.00	0.00	201.89	201.89	31,650.73	1,898.11	29,752.62
200-9037	LJHS Renaissance Academic Success	1,090.53	0.00	0.00	160.00	160.00	930.53	0.00	930.53
200-9038	LHS Intramurals	210.27	0.00	0.00	0.00	0.00	210.27	0.00	210.27
200-9040	Daylight Prom	1,516.77	0.00	0.00	0.00	0.00	1,516.77	0.00	1,516.77
200-9045	LJHS Science Club	536.85	0.00	0.00	0.00	0.00	536.85	0.00	536.85
200-9046	LHS Gender Sexuality Alliance (GSA)	887.10	0.00	0.00	0.00	0.00	887.10	0.00	887.10
200-9047	LJHS Builders' Club	22.50	0.00	0.00	0.00	0.00	22.50	0.00	22.50
200-9048	LHS Class of 2022	8,531.94	0.00	0.00	0.00	8,531.94	0.00	0.00	0.00
200-9050	LJHS Pop Culture Club	247.86	0.00	0.00	0.00	0.00	247.86	0.00	247.86
200-9051	LHS Beverage Cart	752.04	0.00	0.00	0.00	0.00	752.04	338.00	414.04
200-9052	LHS Class of 2023	1,216.81	0.00	0.00	0.00	140.95	1,075.86	0.00	1,075.86
200-9054	LHS Hope Squad	1,392.10	0.00	0.00	0.00	0.00	1,392.10	120.00	1,272.10
200-9055	LJHS WarZone	912.69	0.00	0.00	0.00	0.00	912.69	0.00	912.69
200-9056	LHS Class of 2024	3,358.54	0.00	0.00	0.00	0.00	3,358.54	250.00	3,108.54
200-9057	LHS Class of 2025	2,424.14	0.00	0.00	0.00	0.00	2,424.14	500.00	1,924.14
200-9058	Berry Student Council	1,602.40	0.00	0.00	0.00	1,180.00	422.40	0.00	422.40

Full Account Code	Description	Initial Cash	MTD Received	FYTD Received	MTD Expended	FYTD Expended	Fund Balance	Encumbrance	Unencumbered Balance
200-9059	LHS Class of 2026	\$ 649.20	\$ 0.00	\$ 0.00	\$ 0.00	\$ 0.00	\$ 649.20	\$ 500.00	\$ 149.20
200-9060	LHS Maroon Makers	60.00	0.00	0.00	0.00	0.00	60.00	0.00	60.00
300-9401	Varsity Winter Guard	0.00	800.00	800.00	0.00	501.84	298.16	0.00	298.16
300-9402	Junior Varsity Winter Guard	0.00	0.00	0.00	0.00	354.59	(354.59)	0.00	(354.59)
300-9403	Intermediate Winter Guard	0.00	0.00	0.00	0.00	250.58	(250.58)	0.00	(250.58)
300-9404	LHS Drumline	127.07	0.00	0.00	0.00	0.00	127.07	0.00	127.07
300-9500	LHS Athletic Department	102,060.31	79,878.55	82,878.55	35,380.03	47,577.13	137,361.73	133,855.59	3,506.14
300-9505	LHS Captain's Council	670.03	0.00	0.00	0.00	0.00	670.03	120.03	550.00
300-9506	Boys Club Volleyball	5,735.27	0.00	0.00	0.00	0.00	5,735.27	244.00	5,491.27
300-9513	Indoor Track & Field	791.00	0.00	0.00	0.00	0.00	791.00	0.00	791.00
300-9514	LJHS Athletic Department	0.00	2,359.00	6,722.99	700.00	3,831.99	2,891.00	5,229.50	(2,338.50)
300-9515	LJHS Athletic Concessions	855.08	0.00	0.00	0.00	0.00	855.08	0.00	855.08
300-9516	LHS Dance Team	1,458.10	0.00	0.00	0.00	0.00	1,458.10	1,200.00	258.10
300-9993	LHS Baseball Team - Historical Society	5,496.36	0.00	0.00	0.00	0.00	5,496.36	0.00	5,496.36
401-9022	St. Francis Auxiliary Services FY22	38,553.29	0.00	0.00	0.00	0.00	38,553.29	38,553.29	0.00
401-9023	St. Francis Auxiliary Services FY23	43,294.10	0.00	0.00	9,966.21	29,014.25	14,279.85	19,960.47	(5,680.62)
401-9024	St. Francis Auxiliary Services FY24	0.00	37,277.02	37,336.02	0.00	0.00	37,336.02	0.00	37,336.02
401-9122	Lebanon United Methodist Kindergarten FY22	11,410.81	0.00	0.00	0.00	0.00	11,410.81	9,211.68	2,199.13
401-9123	Lebanon United Methodist Kindergarten FY23	5,853.18	0.00	0.00	3,190.59	6,470.54	(617.36)	1,405.89	(2,023.25)
401-9124	Lebanon United Methodist Kindergarten FY24	0.00	1,911.49	1,919.47	69.60	139.20	1,780.27	84.55	1,695.72
401-9223	Lebanon Christian Auxiliary Services FY23	128,319.75	0.00	0.00	59,268.96	85,881.28	42,438.47	59,561.62	(17,123.15)
401-9224	Lebanon Christian Auxiliary Services FY24	0.00	102,744.70	102,919.58	10,057.66	10,057.66	92,861.92	0.00	92,861.92
451-9022	FY 22 Connectivity Grant	4,500.00	0.00	0.00	0.00	0.00	4,500.00	0.00	4,500.00
451-9023	FY 23 Network Subsidy	9,000.00	0.00	0.00	0.00	0.00	9,000.00	0.00	9,000.00
451-9024	Data Communication Fund	0.00	0.00	230.50	0.00	0.00	230.50	0.00	230.50
461-9023	Making Middle Schools Work FY23	(4,000.00)	0.00	4,000.00	0.00	0.00	0.00	0.00	0.00
461-9118	Making Middle Grades Work - Berry	115.34	0.00	0.00	0.00	0.00	115.34	0.00	115.34
467-9020	Student Wellness and Success Fund	213,125.75	0.00	0.00	34,072.68	44,115.36	169,010.39	9,407.61	159,602.78
499-9020	School Safety Grant	15,799.25	0.00	0.00	2,788.00	2,788.00	13,011.25	0.00	13,011.25
499-9023	School Safety Grant FY 23	39,811.36	0.00	0.00	0.00	0.00	39,811.36	11,872.00	27,939.36
499-9124	Parent Mentor Grant FY 24	0.00	0.00	0.00	0.00		0.00	0.00	0.00
507-9123	ESSER ARP Grant Funds (COVID) - FY23	(120,499.08)	0.00	120,499.08	541,670.60		(628,335.74)	101,065.17	(729,400.91)
507-9124	ESSER ARP Grant Funds (COVID)	0.00	0.00	0.00	0.00	0.00	0.00	0.00	0.00

Full Account Code	Description	Initial Cash	MTD Received	FYTD Received	MTD Expended	FYTD Expended	Fund Balance	Encumbrance	Unencumbered Balance
	- FY24	· · · · · ·							
507-9323	ARP Homeless Grant - FY 23	\$ (3,473.49)	\$ 0.00	\$ 3,473.49	\$ 0.00	\$ 0.00	\$ 0.00	\$ 0.00	\$ 0.00
516-9023	IDEA, PART B FY 23	(389,683.16)	0.00	389,683.16	104,602.18	209,840.29	(209,840.29)	0.00	(209,840.29)
516-9024	IDEA, PART B FY 24	0.00	0.00	0.00	2,002.04	2,002.04	(2,002.04)	1,332.00	(3,334.04)
516-9222	IDEA, Part B ESSER Funds	(8,010.08)	0.00	0.00	0.00	0.00	(8,010.08)	0.00	(8,010.08)
516-9223	IDEA, Part B ESSER Funds	(58,564.56)	0.00	58,564.56	47,481.80	51,674.14	(51,674.14)	30,354.05	(82,028.19)
551-9023	Title III, LEP FY 23	(13,191.92)	0.00	0.00	0.00	0.00	(13,191.92)	0.00	(13,191.92)
551-9024	Title III, LEP FY 24	0.00	0.00	0.00	0.00	0.00	0.00	5,770.00	(5,770.00)
572-9023	TITLE I FY 23	(40,540.22)	9,382.18	50,960.11	47,939.63	95,878.91	(85,459.02)	0.00	(85,459.02)
572-9024	TITLE I FY 24	0.00	0.00	0.00	5,068.80	5,068.80	(5,068.80)	1,844.33	(6,913.13)
572-9123	Expanding Opportunities Grant FY23	(12,488.89)	0.00	12,488.89	0.00	0.00	0.00	0.00	0.00
584-9023	Title IV-A Student Support & Acad. Enrich.	0.00	3,223.35	3,223.35	778.60	3,223.35	0.00	4,059.50	(4,059.50)
584-9024	Title IV-A Student Support & Acad. Enrich.	0.00	0.00	0.00	6,750.00	6,750.00	(6,750.00)	0.00	(6,750.00)
587-9023	IDEA, Early Childhood Education FY 23	(29,772.17)	0.00	29,772.17	0.00	0.00	0.00	0.00	0.00
587-9123	ARP IDEA Early Childhood - FY23	(3,043.76)	0.00	3,043.76	1,745.50	11,494.34	(11,494.34)	2,473.69	(13,968.03)
590-9023	TITLE II-A FY 23	0.00	9,575.27	18,957.45	9,382.18	9,382.18	9,575.27	0.00	9,575.27
599-9023	School Safety Grant OFCC FY23	346,564.01	0.00	0.00	18,761.50	18,761.50	327,802.51	25,456.55	302,345.96
599-9024	Emergency Connectivity Fund Grant	(87,807.41)	0.00	0.00	0.00	0.00	(87,807.41)	0.00	(87,807.41)
Grand Total		\$ 45,880,645.04	\$ 6,856,573.66	\$ 21,097,266.07	\$ 7,702,457.16	\$ 12,966,648.51	\$ 54,011,262.60	\$ 8,982,620.66	\$ 45,028,641.94

Reference Number	Check Number Type	Date	Name	Vendor # Status	Reconcile Date Void Date	Amount
44486	0 ACCOUNTS_PAYA BLE	8/2/2023	US BANK	901095 VOID	8/3/2023	\$ 450.00
44539	0 ACCOUNTS_PAYA BLE	8/9/2023	US BANK	901095 VOID	8/18/2023	90.00
44608	0 ACCOUNTS_PAYA BLE	8/15/2023	LEBANON CITY SCHOOLS	901040 OUTSTANDING		(421.15)
44662	0 ACCOUNTS_PAYA BLE	8/16/2023	US BANK	901095 VOID	8/18/2023	634.64
44676	0 PAYROLL	8/4/2023	LEBANON CITY SCHOOL DISTRICT	OUTSTANDING		1,547,640.11
44680	0 ACCOUNTS_PAYA BLE	8/18/2023	SWOOSH Insurance Consortium	900005 OUTSTANDING		692,417.64
44681	0 ACCOUNTS_PAYA BLE	8/18/2023	METLIFE	900008 OUTSTANDING		35,653.44
44682	0 ACCOUNTS_PAYA BLE	8/18/2023	RELIASTAR LIFE INSURANCE CO.	905715 VOID	8/18/2023	2,125.49
44683	0 ACCOUNTS_PAYA BLE	8/18/2023	LCSD PAYROLL/MEDICA RE	901041 OUTSTANDING		21,788.05
44767	0 ACCOUNTS_PAYA BLE	8/11/2023	TUITION	901090 OUTSTANDING		11,247.66
44768	0 ACCOUNTS_PAYA BLE	8/11/2023	WARREN COUNTY ESC	901055 OUTSTANDING		1,375.83
44769	0 ACCOUNTS_PAYA BLE	8/11/2023	SCHOOL EMPLOYEES RETIREMENT	901030 OUTSTANDING		62,813.00
44770	0 ACCOUNTS_PAYA BLE	8/11/2023	STATE TEACHERS RETIREMENT SYS	901022 OUTSTANDING		193,528.00
44771	0 ACCOUNTS_PAYA BLE	8/1/2023	LEBANON CITY SCHOOLS	901040 OUTSTANDING		16.98
44772	0 ACCOUNTS_PAYA BLE	8/2/2023	LEBANON CITY SCHOOLS	901040 OUTSTANDING		16.98
44773	0 ACCOUNTS_PAYA BLE	8/3/2023	LEBANON CITY SCHOOLS	901040 OUTSTANDING		82.15
44774	0 ACCOUNTS_PAYA BLE	8/4/2023	LEBANON CITY SCHOOLS	901040 OUTSTANDING		29.37
44775	0 ACCOUNTS_PAYA BLE	8/7/2023	LEBANON CITY SCHOOLS	901040 OUTSTANDING		261.99
44776	0 ACCOUNTS_PAYA BLE	8/8/2023	LEBANON CITY SCHOOLS	901040 OUTSTANDING		84.61
44777	0 ACCOUNTS_PAYA BLE		LEBANON CITY SCHOOLS	901040 OUTSTANDING		173.33
44778	0 ACCOUNTS_PAYA BLE		LEBANON CITY SCHOOLS	901040 OUTSTANDING		71.24
44779	0 ACCOUNTS_PAYA BLE	8/25/2023	STATE TEACHERS RETIREMENT SYS	901022 OUTSTANDING		193,528.00

Reference Number	Check Number Type	Date	Name	Vendor #	Status	Reconcile Date Void Date	e Amount
44780	0 ACCOUNTS_PAYA BLE	8/25/2023	SCHOOL EMPLOYEES RETIREMENT	901030 OUTS	STANDING		\$ 62,813.00
44781	0 ACCOUNTS_PAYA BLE	8/25/2023	WARREN COUNTY ESC	901055 OUTS	STANDING		1,375.83
44782	0 ACCOUNTS_PAYA BLE	8/25/2023	TUITION	901090 OUTS	STANDING		11,247.21
44783	0 PAYROLL	8/18/2023	LEBANON CITY SCHOOL DISTRICT	OUTS	STANDING		1,604,186.67
44784	0 PAYROLL	8/18/2023	LEBANON CITY SCHOOL DISTRICT	OUTS	STANDING		1,012.82
44785	0 ACCOUNTS_PAYA BLE	8/11/2023	LEBANON CITY SCHOOLS	901040 OUTS	STANDING		31.82
44786	0 ACCOUNTS_PAYA BLE	8/14/2023	LEBANON CITY SCHOOLS	901040 OUTS	STANDING		36.94
44787	0 ACCOUNTS_PAYA BLE	8/15/2023	LEBANON CITY SCHOOLS	901040 OUTS	STANDING		60.60
44788	0 ACCOUNTS_PAYA BLE	8/16/2023	LEBANON CITY SCHOOLS	901040 OUTS	STANDING		188.89
44789	0 ACCOUNTS_PAYA BLE	8/17/2023	LEBANON CITY SCHOOLS	901040 OUTS	STANDING		165.53
44790	0 ACCOUNTS_PAYA BLE	8/18/2023	LEBANON CITY SCHOOLS	901040 OUTS	STANDING		119.48
44791	0 ACCOUNTS_PAYA BLE	8/21/2023	LEBANON CITY SCHOOLS	901040 OUTS	STANDING		83.54
44792	0 ACCOUNTS_PAYA BLE	8/22/2023	LEBANON CITY SCHOOLS	901040 OUTS	STANDING		112.50
44793	0 ACCOUNTS_PAYA BLE	8/23/2023	LEBANON CITY SCHOOLS	901040 OUTS	STANDING		807.66
44794	0 ACCOUNTS_PAYA BLE	8/28/2023	LEBANON CITY SCHOOLS	901040 OUTS	STANDING		370.60
44804	0 ACCOUNTS_PAYA BLE	8/30/2023	BANK OF NEW YORK (THE)	901080 OUTS	STANDING		255,000.00
44829	0 ACCOUNTS_PAYA BLE	8/30/2023	LEBANON CITY SCHOOLS	901040 OUTS	STANDING		1,060.77
44879	0 ACCOUNTS_PAYA BLE	8/30/2023	OHIO BWC	150150 VOID		8/30/2023	5,995.00
44893	0 ACCOUNTS_PAYA BLE	8/30/2023	LEBANON CITY SCHOOLS	901040 OUTS	STANDING		110.06
44896	0 ACCOUNTS_PAYA BLE	8/31/2023	LEBANON CITIZENS	901035 VOID		8/31/2023	194.64
44897	0 ACCOUNTS_PAYA BLE	8/22/2023	Reserve Account	900003 OUTS	STANDING		3,000.00
44898	0 ACCOUNTS_PAYA BLE	8/4/2023	LCSD PAYROLL/MEDICA RE	901041 OUTS	STANDING		20,967.67

Reference Number	Check Number Type Date	Name	Vendor # Status	Reconcile Date Void Date	Amount
44899	0 ACCOUNTS_PAYA 8/4/2023 BLE	STATE TEACHERS RETIREMENT SYS	901022 OUTSTANDING		\$ 14,228.67
44900	0 ACCOUNTS_PAYA 8/18/2023 BLE	STATE TEACHERS RETIREMENT SYS	901022 OUTSTANDING		14,374.78
44901	0 ACCOUNTS_PAYA 8/18/2023 BLE	SCHOOL EMPLOYEES RETIREMENT	901030 OUTSTANDING		2,112.57
44902	0 ACCOUNTS_PAYA 8/4/2023 BLE	SCHOOL EMPLOYEES RETIREMENT	901030 OUTSTANDING		2,112.57
45008	0 ACCOUNTS_PAYA 8/31/2023 BLE	LEBANON CITY SCHOOLS	901040 OUTSTANDING		24.62
45009	0 ACCOUNTS_PAYA 8/29/2023 BLE	LEBANON CITY SCHOOLS	901040 OUTSTANDING		1,959.77
45010	0 ACCOUNTS_PAYA 8/25/2023 BLE	LEBANON CITY SCHOOLS	901040 OUTSTANDING		86.33
45013	0 ACCOUNTS_PAYA 8/24/2023 BLE	LEBANON CITY SCHOOLS	901040 OUTSTANDING		213.01
45014	0 ACCOUNTS_PAYA 8/31/2023 BLE	LEBANON CITIZENS	901035 VOID	8/31/2023	194.76
45015	0 ACCOUNTS_PAYA 8/18/2023 BLE	RELIASTAR LIFE INSURANCE CO.	905715 OUTSTANDING		2,131.90
45016	0 ACCOUNTS_PAYA 8/31/2023 BLE	DRAGONFLY ATHLETICS, LLC	810300 VOID	8/31/2023	5,132.00
45017	0 ACCOUNTS_PAYA 8/31/2023 BLE	Robert W. Baird and Co.	901021 OUTSTANDING		283.74
45018	0 ACCOUNTS_PAYA 8/31/2023 BLE	DRAGONFLY ATHLETICS, LLC	810300 OUTSTANDING		5,132.00
45019	0 ACCOUNTS_PAYA 8/31/2023 BLE	LEBANON CITIZENS	901035 OUTSTANDING		194.64
44428	186164 ACCOUNTS_PAYA 8/1/2023 BLE	WARREN COUNTY	230194 RECONCILED	8/31/2023	450.00
44504	186165 ACCOUNTS_PAYA 8/2/2023 BLE	4IMPRINT, INC.	803345 RECONCILED	8/31/2023	778.60
44502	186166 ACCOUNTS_PAYA 8/2/2023 BLE	ACCO BRANDS USA LLC	70079 RECONCILED	8/31/2023	499.00
44448	186167 ACCOUNTS_PAYA 8/2/2023 BLE	AMAZON CAPITAL SERVICES	808695 RECONCILED	8/31/2023	4,046.38
44492	186168 ACCOUNTS_PAYA 8/2/2023 BLE	AUTOPSY CENTER OF CHICAGO	810293 VOID	8/8/2023	6,500.00
44495	186169 ACCOUNTS_PAYA 8/2/2023 BLE	BEABLE EDUCATION INC	810287 RECONCILED	8/31/2023	13,300.00
44474	186170 ACCOUNTS_PAYA 8/2/2023 BLE	BRAINPOP, LLC	20804 RECONCILED	8/31/2023	16,575.00
44478	186171 ACCOUNTS_PAYA 8/2/2023 BLE	BRICKER GRAYDON LLP	810148 RECONCILED	8/31/2023	1,796.50

Reference Number	Check Number Type	Date Na	ne Vendor #	Status Reconc	le Date Void Date Amount
44488	186172 ACCOUNTS_PAYA 8 BLE	8/2/2023 BROOKS; MARGARI		RECONCILED 8/31/202	3 \$ 77.68
44473	186173 ACCOUNTS_PAYA 8 BLE			RECONCILED 8/31/202	3 1,043.00
44485	186174 ACCOUNTS_PAYA 8 BLE	8/2/2023 CAPITAL	DNE 220900 I	RECONCILED 8/31/202	3 68.65
44453	186175 ACCOUNTS_PAYA 8 BLE	8/2/2023 CDW GOVERNN INC.		RECONCILED 8/31/202	3 1,997.17
44506	186176 ACCOUNTS_PAYA 8 BLE			RECONCILED 8/31/202	3 1,103.00
44489	186177 ACCOUNTS_PAYA 8 BLE			RECONCILED 8/31/202	3 69.60
44481	186178 ACCOUNTS_PAYA 8 BLE			RECONCILED 8/31/202	3 5,977.15
44445	186179 ACCOUNTS_PAYA 8 BLE			RECONCILED 8/31/202	3 748.15
44466	186180 ACCOUNTS_PAYA 8 BLE		40690 I	RECONCILED 8/31/202	3 3,647.33
44465	186181 ACCOUNTS_PAYA 8 BLE			RECONCILED 8/31/202	3 179.81
44510	186182 ACCOUNTS_PAYA 8 BLE	B/2/2023 EDMENT	JM, INC. 806217 I	RECONCILED 8/31/202	3 2,530.00
44501	186183 ACCOUNTS_PAYA 8 BLE	8/2/2023 ENNIS BF CO, LPA	ITTON 50660 I	RECONCILED 8/31/202	3 726.75
44509	186184 ACCOUNTS_PAYA 8 BLE		LEARNI 809149 I	RECONCILED 8/31/202	3 3,295.00
44476	186185 ACCOUNTS_PAYA 8 BLE		/Laura 807668 (OUTSTANDING	35.00
44484	186186 ACCOUNTS_PAYA 8 BLE	8/2/2023 FOLLETT CONTENT SOLUTIO		RECONCILED 8/31/202	3 870.99
44449	186187 ACCOUNTS_PAYA 8 BLE		806331 I	RECONCILED 8/31/202	3 4,780.75
44479	186188 ACCOUNTS_PAYA 8 BLE		NE 808652 H	RECONCILED 8/31/202	3 41,251.67
44447	186189 ACCOUNTS_PAYA 8 BLE			OUTSTANDING	373.96
44463	186190 ACCOUNTS_PAYA 8 BLE	8/2/2023 GENERAT GENIUS I		RECONCILED 8/31/202	3 2,990.00
44499	186191 ACCOUNTS_PAYA 8 BLE			RECONCILED 8/31/202	3 348.58
44482	186192 ACCOUNTS_PAYA 8 BLE	B/2/2023 GIMKIT IN	IC 809787 I	RECONCILED 8/31/202	3 3,000.00
44477	186193 ACCOUNTS_PAYA 8	8/2/2023 GREAT	806367 I	RECONCILED 8/31/202	3 6,152.27

Reference Number Che	eck Number Type Date	Name	Vendor # Status	Reconcile Date Void Da	te Amount
	BLE	NORTHERN CONSULTING, LLC			
44462	186194 ACCOUNTS_PAYA 8/2/2023 BLE	HAMILTON COUNTY ESC	80138 RECONCILED	8/31/2023	\$ 544.04
44490	186196 ACCOUNTS_PAYA 8/2/2023 BLE	HOME DEPOT CREDIT SERVICES	80907 RECONCILED	8/31/2023	60.66
44467	186197 ACCOUNTS_PAYA 8/2/2023 BLE	HOUGHTON MIFFLIN HARCOURT	804155 RECONCILED	8/31/2023	4,621.44
44508	186198 ACCOUNTS_PAYA 8/2/2023 BLE	HTG	807157 RECONCILED	8/31/2023	300.00
44497	186199 ACCOUNTS_PAYA 8/2/2023 BLE	IXL LEARNING INC	808568 RECONCILED	8/31/2023	22,190.00
44503	186200 ACCOUNTS_PAYA 8/2/2023 BLE	KEY BEHAVIOR SERVICES LLC	809982 RECONCILED	8/31/2023	82.50
44471	186201 ACCOUNTS_PAYA 8/2/2023 BLE	KOENIG EQUIPMENT	808194 RECONCILED	8/31/2023	77.95
44472	186202 ACCOUNTS_PAYA 8/2/2023 BLE	MAKEMUSIC INC.	808201 RECONCILED	8/31/2023	5,715.97
44494	186203 ACCOUNTS_PAYA 8/2/2023 BLE	MCGRAW-HILL SCHOOL EDUCATION	806332 RECONCILED	8/31/2023	16,497.90
44505	186204 ACCOUNTS_PAYA 8/2/2023 BLE	MINUTEMAN PRESS	131320 RECONCILED	8/31/2023	548.16
44446	186205 ACCOUNTS_PAYA 8/2/2023 BLE	MYSTERY SCIENCE	809631 RECONCILED	8/31/2023	1,695.00
44514	186206 ACCOUNTS_PAYA 8/2/2023 BLE	NCS PEARSON, INC.	802850 RECONCILED	8/31/2023	2,244.50
44483	186207 ACCOUNTS_PAYA 8/2/2023 BLE	NEARPOD INC	807559 RECONCILED	8/31/2023	3,215.00
44487	186208 ACCOUNTS_PAYA 8/2/2023 BLE	NEOLA; INC.	802173 RECONCILED	8/31/2023	795.00
44456	186209 ACCOUNTS_PAYA 8/2/2023 BLE	NEURON FUEL INC	809912 RECONCILED	8/31/2023	7,872.00
44513	186210 ACCOUNTS_PAYA 8/2/2023 BLE	NWEA	805566 RECONCILED	8/31/2023	41,431.50
44480	186211 ACCOUNTS_PAYA 8/2/2023 BLE	PHILLIPS SUPPLY CO.	160320 RECONCILED	8/31/2023	2,198.56
44452	186212 ACCOUNTS_PAYA 8/2/2023 BLE	PITNEY BOWES GLOBAL FINANCIAL	160434 RECONCILED	8/31/2023	863.73
44469	186213 ACCOUNTS_PAYA 8/2/2023 BLE	PRO-ED INC.	801957 RECONCILED	8/31/2023	1,452.00
44512	186214 ACCOUNTS_PAYA 8/2/2023 BLE	PURE WATER PARTNERS	809135 RECONCILED	8/31/2023	1,590.00
44493	186215 ACCOUNTS_PAYA 8/2/2023	QUIZIZZ INC	810297 RECONCILED	8/31/2023	12,750.00

Reference Number	Check Number Type	Date	Name	Vendor # Status	Reconcile Date	Void Date Amount
	BLE					
44498	186216 ACCOUNTS_PAYA BLE	8/2/2023	RIVERSIDE INSIGHTS	808815 RECONCILED	8/31/2023	\$ 11,165.00
44464	186217 ACCOUNTS_PAYA BLE	8/2/2023	ROCHESTER 100 INC.	803358 RECONCILED	8/31/2023	658.30
44491	186218 ACCOUNTS_PAYA BLE	8/2/2023	ROCKALINGUA INC.	809197 RECONCILED	8/31/2023	1,794.00
44454	186219 ACCOUNTS_PAYA BLE	8/2/2023	RUMPKE OF OHIO INC.	804873 RECONCILED	8/31/2023	3,739.37
44511	186220 ACCOUNTS_PAYA BLE	8/2/2023	SCHAEFER EDUCATION SOLUTIONS	808699 RECONCILED	8/31/2023	2,860.00
44500	186221 ACCOUNTS_PAYA BLE	8/2/2023	SCHOOL DATEBOOKS INC.	190356 RECONCILED	8/31/2023	2,133.10
44450	186222 ACCOUNTS_PAYA BLE	8/2/2023	SCREENCASTIFY	807460 OUTSTANDING		11,000.00
44451	186223 ACCOUNTS_PAYA BLE	8/2/2023	SILCO FIRE & SECURITY	191013 RECONCILED	8/31/2023	422.25
44496	186224 ACCOUNTS_PAYA BLE	8/2/2023	STAPLES BUSINESS ADVANTAGE	804156 RECONCILED	8/31/2023	442.98
44507	186225 ACCOUNTS_PAYA BLE	8/2/2023	STARFALL EDUCATION	805452 RECONCILED	8/31/2023	350.00
44459	186226 ACCOUNTS_PAYA BLE	8/2/2023	SUNRISE COOPERATIVE INC.	807482 RECONCILED	8/31/2023	693.91
44458	186227 ACCOUNTS_PAYA BLE	8/2/2023	SWOCA	21110 RECONCILED	8/31/2023	57,883.80
44515	186228 ACCOUNTS_PAYA BLE	8/2/2023	TEACHER DIRECT	807245 RECONCILED	8/31/2023	441.02
44468	186229 ACCOUNTS_PAYA BLE	8/2/2023	TEWART, KIMBERLY	805513 VOID	8/9/	2023 70.00
44455	186230 ACCOUNTS_PAYA BLE	8/2/2023	THE WELLINGTON INITIATIVE	808554 OUTSTANDING		7,606.06
44475	186231 ACCOUNTS_PAYA BLE	8/2/2023	TIFFANY MARTIN	807350 RECONCILED	8/31/2023	374.40
44470	186232 ACCOUNTS_PAYA BLE	8/2/2023	U.S. BANK	50555 RECONCILED	8/31/2023	2,058.55
44461	186233 ACCOUNTS_PAYA BLE	8/2/2023	U.S. SPORTSMEN'S ALLIANCE	809559 RECONCILED	8/31/2023	125.00
44457	186234 ACCOUNTS_PAYA BLE	8/2/2023	VERNIER SOFTWARE	220129 RECONCILED	8/31/2023	450.00
44460	186235 ACCOUNTS_PAYA BLE	8/2/2023	VISTA HIGHER LEARNING	805845 RECONCILED	8/31/2023	9,730.00
44516	186236 REFUND	8/4/2023	LITTLE MIAMI HIGH SCHOOL	120945 RECONCILED	8/31/2023	2,155.00

Reference Number	Check Number Type	Date Name	Vendor #	Status Reconcile	Date Void Date Amount
44517	186237 ACCOUNTS_PAYA 8/4 BLE	4/2023 ANDERSON ATHLETICS	809945 REC	CONCILED 8/31/2023	\$ 300.00
44520	186238 ACCOUNTS_PAYA 8/4 BLE		RK 810126 REC	CONCILED 8/31/2023	28.00
44521	186239 ACCOUNTS_PAYA 8/4 BLE	4/2023 LAKOTA PLA ATHLETICS	INS 802537 OUT	ſSTANDING	350.00
44522	186240 ACCOUNTS_PAYA 8/4 BLE		810301 REC	CONCILED 8/31/2023	487.50
44518	186241 ACCOUNTS_PAYA 8/4 BLE		192239 OUT	ISTANDING	325.00
44519	186242 ACCOUNTS_PAYA 8/4 BLE	4/2023 U.S. BANK	50555 REC	CONCILED 8/31/2023	450.00
44533	186243 ACCOUNTS_PAYA 8/9 BLE	9/2023 ABS MONEY SYSTEMS IN	60005 REC	CONCILED 8/31/2023	580.00
44564	186244 ACCOUNTS_PAYA 8/9 BLE	9/2023 Ace Hardward W.C.	e 802545 VOI	D	8/21/2023 142.92
44602	186245 ACCOUNTS_PAYA 8/9 BLE	ADKINS, ASH	ITON 807854 REC	CONCILED 8/31/2023	810.00
44558	186246 ACCOUNTS_PAYA 8/9 BLE	AIRGAS USA	LLC 804036 REC	CONCILED 8/31/2023	255.92
44528	186247 ACCOUNTS_PAYA 8/9 BLE	9/2023 AMAZON CAPITAL SERVICES	808695 REC	CONCILED 8/31/2023	11,132.14
44573	186248 ACCOUNTS_PAYA 8/9 BLE		804212 REC	CONCILED 8/31/2023	372.00
44527	186249 ACCOUNTS_PAYA 8/9 BLE			CONCILED 8/31/2023	243.00
44529	186250 ACCOUNTS_PAYA 8/9 BLE	9/2023 BAND SHOPE	PE 805593 REC	CONCILED 8/31/2023	185.86
44584	186251 ACCOUNTS_PAYA 8/9 BLE	9/2023 BASA	20210 REC	CONCILED 8/31/2023	1,952.00
44549	186252 ACCOUNTS_PAYA 8/9 BLE	9/2023 BECKMAN ENVIRONME L	20330 REC NTA	CONCILED 8/31/2023	133.10
44607	186253 ACCOUNTS_PAYA 8/9 BLE		810018 REC	CONCILED 8/31/2023	32,487.00
44556	186254 ACCOUNTS_PAYA 8/9 BLE		810148 REC	CONCILED 8/31/2023	1,933.50
44592	186255 ACCOUNTS_PAYA 8/9 BLE		20992 REC	CONCILED 8/31/2023	24.89
44583	186256 ACCOUNTS_PAYA 8/9 BLE	5		CONCILED 8/31/2023	1,043.00
44557	186257 ACCOUNTS_PAYA 8/9 BLE	9/2023 BUTLER CONCRETE (806518 REC	CONCILED 8/31/2023	7,946.00
44541	186258 ACCOUNTS_PAYA 8/9 BLE			CONCILED 8/31/2023	273.38
44571	186259 ACCOUNTS_PAYA 8/9	9/2023 CHASTEEN,	807376 REC	CONCILED 8/31/2023	85.00

Reference Number	Check Number Type Dat	e Name	Vendor # Status	Reconcile Date	Void Date Amount
44594	BLE 186260 ACCOUNTS_PAYA 8/9/2023 BLE	JOSHUA CINCINNATI CENTER FOR	808734 RECONCILED	8/31/2023	\$ 16,609.10
44535	186261 ACCOUNTS_PAYA 8/9/2023 BLE	AUTISM CLARY SIGNS	30926 RECONCILED	8/31/2023	420.00
44560	186262 ACCOUNTS_PAYA 8/9/2023 BLE	COLUMBUS PERCUSSION	31093 RECONCILED	8/31/2023	3,598.00
44566	186263 ACCOUNTS_PAYA 8/9/2023 BLE		31579 RECONCILED	8/31/2023	1,903.00
44570	186264 ACCOUNTS_PAYA 8/9/2023 BLE	CTL CORPORATION	806880 RECONCILED	8/31/2023	688.40
44525	186265 ACCOUNTS_PAYA 8/9/2023 BLE	CULLIGAN	31760 RECONCILED	8/31/2023	281.20
44563	186266 ACCOUNTS_PAYA 8/9/2023 BLE	DAYTON RELIABLE AIR FILTER	802934 RECONCILED	8/31/2023	719.88
44597	186267 ACCOUNTS_PAYA 8/9/2023 BLE	DORN'S BUSINESS SOLUTIONS	40690 RECONCILED	8/31/2023	626.02
44595	186268 ACCOUNTS_PAYA 8/9/2023 BLE		30760 RECONCILED	8/31/2023	1,225.26
44593	186269 ACCOUNTS_PAYA 8/9/2023 BLE	ELIANA STOVER	809921 RECONCILED	8/31/2023	1,300.00
44599	186270 ACCOUNTS_PAYA 8/9/2023 BLE	FOLLETT CONTENT SOLUTIONS	809666 RECONCILED	8/31/2023	166.82
44561	186271 ACCOUNTS_PAYA 8/9/2023 BLE		808550 RECONCILED	8/31/2023	4,500.00
44531	186272 ACCOUNTS_PAYA 8/9/2023 BLE	HAHN; RACHEL	80000 RECONCILED	8/31/2023	545.00
44587	186273 ACCOUNTS_PAYA 8/9/2023 BLE	HALLIE MARTIN	809922 OUTSTANDING		1,000.00
44545	186274 ACCOUNTS_PAYA 8/9/2023 BLE	HAUER MUSIC	807434 RECONCILED	8/31/2023	736.85
44575	186275 ACCOUNTS_PAYA 8/9/2023 BLE	HEDSTROM LANGUAGE RESOURCES	810298 RECONCILED	8/31/2023	30.99
44540	186276 ACCOUNTS_PAYA 8/9/2023 BLE		801880 RECONCILED	8/31/2023	266.72
44574	186277 ACCOUNTS_PAYA 8/9/2023 BLE	HF GROUP; LLC	802001 RECONCILED	8/31/2023	223.63
44585	186278 ACCOUNTS_PAYA 8/9/2023 BLE	HOME DEPOT CREDIT SERVICES	80907 RECONCILED	8/31/2023	195.58
44586	186279 ACCOUNTS_PAYA 8/9/2023 BLE		805396 RECONCILED	8/31/2023	4,000.00
44524	186280 ACCOUNTS_PAYA 8/9/2023	INTERSTATE	805667 RECONCILED	8/31/2023	2,041.20

Reference Number	Check Number Type	Date Name	Vendor # Status	Reconcile Date Void Date	Amount
	BLE	BILLING SERVICE INC			
44568	186281 ACCOUNTS_PAYA 8/ BLE	/9/2023 INTRADO INTERACTIVE SRVCS CORP	809108 RECONCILED	8/31/2023	\$ 11,025.16
44565	186282 ACCOUNTS_PAYA 8/ BLE		807543 RECONCILED	8/31/2023	2,750.00
44596	186283 ACCOUNTS_PAYA 8/ BLE	/9/2023 KEY BEHAVIOR SERVICES LLC	809982 RECONCILED	8/31/2023	217.08
44590	186284 ACCOUNTS_PAYA 8/ BLE	/9/2023 KROGER CO.	110545 RECONCILED	8/31/2023	119.86
44578	186285 ACCOUNTS_PAYA 8/ BLE	/9/2023 LAKESHORE LEARNING MATERIALS	120030 RECONCILED	8/31/2023	171.35
44559	186286 ACCOUNTS_PAYA 8/ BLE		802116 RECONCILED	8/31/2023	628.20
44582	186287 ACCOUNTS_PAYA 8/ BLE	/9/2023 LINEHAUL HEAVY DUTY LLC	805272 RECONCILED	8/31/2023	1,076.86
44600	186288 ACCOUNTS_PAYA 8/ BLE		808891 RECONCILED	8/31/2023	3,560.00
44579	186289 ACCOUNTS_PAYA 8/ BLE		808230 RECONCILED	8/31/2023	284.99
44601	186290 ACCOUNTS_PAYA 8/ BLE	/9/2023 MINUTEMAN PRESS	131320 RECONCILED	8/31/2023	137.13
44569	186291 ACCOUNTS_PAYA 8/ BLE		810303 OUTSTANDING		35.00
44606	186292 ACCOUNTS_PAYA 8/ BLE	5	809802 RECONCILED	8/31/2023	318.75
44542	186293 ACCOUNTS_PAYA 8/ BLE		803872 RECONCILED	8/31/2023	239.90
44546	186294 ACCOUNTS_PAYA 8/ BLE		140283 RECONCILED	8/31/2023	385.00
44526	186295 ACCOUNTS_PAYA 8/ BLE	/9/2023 O'REILLY AUTO PARTS	808521 RECONCILED	8/31/2023	149.26
44589	186296 ACCOUNTS_PAYA 8/ BLE		150106 RECONCILED	8/31/2023	500.00
44551	186297 ACCOUNTS_PAYA 8/ BLE	/9/2023 OFFICE DEPOT, INC.	150080 RECONCILED	8/31/2023	392.66
44537	186298 ACCOUNTS_PAYA 8/ BLE		808222 RECONCILED	8/31/2023	1,924.96
44605	186299 ACCOUNTS_PAYA 8/ BLE	/9/2023 OHIO SCHOLAR TRANSPORT LLC	809952 RECONCILED	8/31/2023	5,386.00
44577	186300 ACCOUNTS_PAYA 8/ BLE		150290 RECONCILED	8/31/2023	205.00
44550	186301 ACCOUNTS_PAYA 8/ BLE		807187 RECONCILED	8/31/2023	32,932.50

Reference Number	Check Number Type Date	e Name	Vendor # Status	Reconcile Date Void	l Date Amount
44555	186302 ACCOUNTS_PAYA 8/9/2023 BLE	PROCESS CONSTRUCTION, INC.	806004 RECONCILED	8/31/2023	\$ 28,150.00
44598	186303 ACCOUNTS_PAYA 8/9/2023 BLE	PRODIGY BUILDING SOLUTIONS LLC	809773 RECONCILED	8/31/2023	790,755.57
44591	186304 ACCOUNTS_PAYA 8/9/2023 BLE	REALLY GOOD STUFF, LLC	180182 RECONCILED	8/31/2023	22.96
44543	186305 ACCOUNTS_PAYA 8/9/2023 BLE	ROBERTSON, LORI	807882 OUTSTANDING		150.79
44588	186306 ACCOUNTS_PAYA 8/9/2023 BLE	ROCHESTER 100 INC.	803358 RECONCILED	8/31/2023	150.80
44580	186307 ACCOUNTS_PAYA 8/9/2023 BLE	RUMPKE OF OHIO INC.	804873 RECONCILED	8/31/2023	200.00
44530	186308 ACCOUNTS_PAYA 8/9/2023 BLE	RUTGERS, THE STATE UNIVERSITY	810183 VOID	9/11/202	23 900.00
44547	186309 ACCOUNTS_PAYA 8/9/2023 BLE	SCHOOL DATEBOOKS INC.	190356 RECONCILED	8/31/2023	4,973.29
44544	186310 ACCOUNTS_PAYA 8/9/2023 BLE	SILCO FIRE & SECURITY	191013 RECONCILED	8/31/2023	4,589.75
44572	186311 ACCOUNTS_PAYA 8/9/2023 BLE	SLAVENS; ISAAC	809562 RECONCILED	8/31/2023	1,500.00
44538	186312 ACCOUNTS_PAYA 8/9/2023 BLE	STIGLER SUPPLY CO.	191859 RECONCILED	8/31/2023	1,982.73
44536	186313 ACCOUNTS_PAYA 8/9/2023 BLE	SWEETWATER SOUND INC.	802952 RECONCILED	8/31/2023	370.51
44552	186314 ACCOUNTS_PAYA 8/9/2023 BLE	TEWART, KIMBERLY	805513 RECONCILED	8/31/2023	100.00
44603	186315 ACCOUNTS_PAYA 8/9/2023 BLE	THE KLEINGERS GROUP	806797 RECONCILED	8/31/2023	2,667.50
44576	186316 ACCOUNTS_PAYA 8/9/2023 BLE	TOWNE PEST CONTROL	200392 RECONCILED	8/31/2023	325.00
44581	186317 ACCOUNTS_PAYA 8/9/2023 BLE	TREETOP PUBLISHING INC.	200518 RECONCILED	8/31/2023	70.50
44567	186318 ACCOUNTS_PAYA 8/9/2023 BLE	TYLER TECHNOLOGIES, INC.	802376 RECONCILED	8/31/2023	3,510.00
44554	186319 ACCOUNTS_PAYA 8/9/2023 BLE	U.S. BANK	50555 RECONCILED	8/31/2023	240.00
44562	186320 ACCOUNTS_PAYA 8/9/2023 BLE	UPS STORE 2162	130319 RECONCILED	8/31/2023	19.32
44553	186321 ACCOUNTS_PAYA 8/9/2023 BLE	VERIZON WIRELESS	806436 RECONCILED	8/31/2023	1,298.23
44534	186322 ACCOUNTS_PAYA 8/9/2023 BLE	VERTICAL SYSTEMS ELEVATOR	220162 RECONCILED	8/31/2023	519.00
44548	186323 ACCOUNTS_PAYA 8/9/2023	WARREN	230196 RECONCILED	8/31/2023	443.00

Reference Number	Check Number Type Date	Name	Vendor # Status	Reconcile Date Voi	d Date Amount
	BLE	COUNTY ESC			
44532	186324 ACCOUNTS_PAYA 8/9/2023 BLE	WEST MUSIC COMPANY	230420 RECONCILED	8/31/2023	\$ 2,041.06
44523	186325 ACCOUNTS_PAYA 8/9/2023 BLE	WINDOW ENERGY FILM	810136 RECONCILED	8/31/2023	13,246.25
44604	186326 ACCOUNTS_PAYA 8/9/2023 BLE	WOLFENBARGER;	809975 RECONCILED	8/31/2023	1,300.00
44622	186327 ACCOUNTS_PAYA 8/16/2023	BRADY ASCD	10097 RECONCILED	8/31/2023	59.00
44650	BLE 186328 ACCOUNTS_PAYA 8/16/2023 BLE	BETHESDA HEALTHCARE INC.	20453 RECONCILED	8/31/2023	626.00
44669	186329 ACCOUNTS_PAYA 8/16/2023 BLE	BUCKEYE POWER SALES CO. INC.	20934 RECONCILED	8/31/2023	3,255.00
44653	186330 ACCOUNTS_PAYA 8/16/2023 BLE	CINTAS	30810 RECONCILED	8/31/2023	341.13
44616	186331 ACCOUNTS_PAYA 8/16/2023 BLE	THE CITY OF LEBANON	30840 VOID	8/22/20	23 90,043.32
44672	186332 ACCOUNTS_PAYA 8/16/2023 BLE	CONNOR ELECTRIC CO.	31230 RECONCILED	8/31/2023	1,411.39
44670	186333 ACCOUNTS_PAYA 8/16/2023 BLE	CREECH'S	31579 RECONCILED	8/31/2023	33.00
44610	186334 ACCOUNTS_PAYA 8/16/2023 BLE	DONUT SHOP	40670 RECONCILED	8/31/2023	54.00
44632	186335 ACCOUNTS_PAYA 8/16/2023 BLE	U.S. BANK	50555 RECONCILED	8/31/2023	2,793.19
44629	186336 ACCOUNTS_PAYA 8/16/2023 BLE	GORDON FOOD SERVICE	70449 RECONCILED	8/31/2023	34,056.79
44612	186337 ACCOUNTS_PAYA 8/16/2023 BLE	GRALER; MARK	70530 RECONCILED	8/31/2023	25.96
44667	186338 ACCOUNTS_PAYA 8/16/2023 BLE	HEROLD; DARWIN	80650 RECONCILED	8/31/2023	46.25
44619	186339 ACCOUNTS_PAYA 8/16/2023 BLE	HOME DEPOT CREDIT SERVICES	80907 RECONCILED	8/31/2023	446.64
44658	186340 ACCOUNTS_PAYA 8/16/2023 BLE	CONTROLS CENTER INC	100290 RECONCILED	8/31/2023	20.71
44613	186341 ACCOUNTS_PAYA 8/16/2023 BLE	KOCH REFRIGERATION CO.	110442 RECONCILED	8/31/2023	2,500.00
44640	186342 ACCOUNTS_PAYA 8/16/2023 BLE	KROGER CO.	110545 RECONCILED	8/31/2023	1,369.97
44630	186343 ACCOUNTS_PAYA 8/16/2023 BLE	LEBANON ELECTRIC SUPPLY INC.	120490 RECONCILED	8/31/2023	2,370.40
44675	186344 ACCOUNTS_PAYA 8/16/2023 BLE	LOWE'S	121095 RECONCILED	8/31/2023	84.85
44659	186345 ACCOUNTS_PAYA 8/16/2023	PERIPOLE INC	160213 RECONCILED	8/31/2023	1,147.75

Reference Number	Check Number Type	Date	Name	Vendor # Status	Reconcile Date Void Date	Amount
	BLE					
44618	186346 ACCOUNTS_PAYA BLE	8/16/2023	PHILLIPS SUPPLY CO.	160320 RECONCILED	8/31/2023	\$ 13,746.65
44627	186347 ACCOUNTS_PAYA BLE	8/16/2023	SCHOLASTIC MAGAZINES	190326 RECONCILED	8/31/2023	2,167.82
44611	186348 ACCOUNTS_PAYA BLE	8/16/2023	SILCO FIRE & SECURITY	191013 RECONCILED	8/31/2023	120.00
44648	186349 ACCOUNTS_PAYA BLE	8/16/2023	TOWNE PEST CONTROL	200392 RECONCILED	8/31/2023	1,250.00
44651	186350 ACCOUNTS_PAYA BLE	8/16/2023	CAPITAL ONE	220900 RECONCILED	8/31/2023	258.45
44674	186351 ACCOUNTS_PAYA BLE	8/16/2023	OSBA	610088 RECONCILED	8/31/2023	70.00
44655	186352 ACCOUNTS_PAYA BLE	8/16/2023	TURPIN; LIBBY	611221 RECONCILED	8/31/2023	145.00
44633	186353 ACCOUNTS_PAYA BLE	8/16/2023	MUSSER EXCAVATING	801796 RECONCILED	8/31/2023	2,000.00
44646	186354 ACCOUNTS_PAYA BLE	8/16/2023	HENRY SCHEIN INC.	801880 RECONCILED	8/31/2023	3,262.42
44623	186355 ACCOUNTS_PAYA BLE	8/16/2023	J.W. PEPPER & SON INC.	802092 RECONCILED	8/31/2023	55.00
44645	186356 ACCOUNTS_PAYA BLE	8/16/2023	ABBOTT; KATHRYN	802287 RECONCILED	8/31/2023	91.40
44617	186357 ACCOUNTS_PAYA BLE	8/16/2023	TYLER TECHNOLOGIES, INC.	802376 RECONCILED	8/31/2023	700.00
44621	186358 ACCOUNTS_PAYA BLE	8/16/2023	Ace Hardware W.C.	802545 RECONCILED	8/31/2023	56.91
44649	186359 ACCOUNTS_PAYA BLE	8/16/2023	PATRIOT TEAM DISTRIBUTING INC	804196 RECONCILED	8/31/2023	1,566.96
44647	186360 ACCOUNTS_PAYA BLE	8/16/2023	AWARDS OF EXCELLENCE	804212 RECONCILED	8/31/2023	190.00
44637	186361 ACCOUNTS_PAYA BLE	8/16/2023	Butler, Ray	804589 RECONCILED	8/31/2023	500.00
44673	186362 ACCOUNTS_PAYA BLE	8/16/2023	OAK HILLS LOCAL SD	805084 RECONCILED	8/31/2023	2,167.08
44624	186363 ACCOUNTS_PAYA BLE	8/16/2023	INTERSTATE BILLING SERVICE INC	805667 RECONCILED	8/31/2023	889.29
44614	186364 ACCOUNTS_PAYA BLE	8/16/2023	VISTA HIGHER LEARNING	805845 RECONCILED	8/31/2023	5,633.81
44663	186365 ACCOUNTS_PAYA BLE	8/16/2023	CUSTOM INK	806500 RECONCILED	8/31/2023	2,419.68
44634	186366 ACCOUNTS_PAYA BLE	8/16/2023	GIBSON; CHERIE	806928 RECONCILED	8/31/2023	127.94
44620	186367 ACCOUNTS_PAYA BLE	8/16/2023	PRC TECHNOLOGY	807187 RECONCILED	8/31/2023	6,660.00

Reference Number Cl	neck Number Type Date	Name	Vendor # Status	Reconcile Date Void Date	Amount
		GROUP LLC			
44657	186368 ACCOUNTS_PAYA 8/16/2023 BLE	TEACHER DIRECT	807245 RECONCILED	8/31/2023	\$ 187.52
44615	186369 ACCOUNTS_PAYA 8/16/2023 BLE	SUNRISE COOPERATIVE INC.	807482 RECONCILED	8/31/2023	1,299.85
44666	186370 ACCOUNTS_PAYA 8/16/2023 BLE	ROBERTSON, LORI	807882 OUTSTANDING		20.39
44631	186371 ACCOUNTS_PAYA 8/16/2023 BLE	OHIO CAT	808222 RECONCILED	8/31/2023	1,791.51
44628	186372 ACCOUNTS_PAYA 8/16/2023 BLE	IDENTIMETRICS INC	808240 RECONCILED	8/31/2023	540.00
44661	186373 ACCOUNTS_PAYA 8/16/2023 BLE	USI INSURANCE SERVICES LLC	808281 RECONCILED	8/31/2023	181,729.00
44660	186374 ACCOUNTS_PAYA 8/16/2023 BLE	AGParts Worldwide	808482 RECONCILED	8/31/2023	791.60
44625	186375 ACCOUNTS_PAYA 8/16/2023 BLE	O'REILLY AUTO PARTS	808521 RECONCILED	8/31/2023	244.86
44609	186376 ACCOUNTS_PAYA 8/16/2023 BLE	AMAZON CAPITAL SERVICES	808695 RECONCILED	8/31/2023	8,352.29
44635	186377 ACCOUNTS_PAYA 8/16/2023 BLE	MIAMI VALLEY POWER EQUIPMENT	808823 RECONCILED	8/31/2023	350.87
44641	186378 ACCOUNTS_PAYA 8/16/2023 BLE	MOCKABEE; SARAH	808839 OUTSTANDING		7.80
44636	186379 ACCOUNTS_PAYA 8/16/2023 BLE	CHRISTENSEN; LANE	809555 RECONCILED	8/31/2023	28.50
44665	186380 ACCOUNTS_PAYA 8/16/2023 BLE	S&S SCHOOL BUS SEATS AND PARTS	809582 RECONCILED	8/31/2023	619.95
44639	186381 ACCOUNTS_PAYA 8/16/2023 BLE	WILSON LANGUAGE TRAINING	809633 RECONCILED	8/31/2023	11,161.80
44643	186382 ACCOUNTS_PAYA 8/16/2023 BLE	FOLLETT CONTENT SOLUTIONS	809666 RECONCILED	8/31/2023	30,930.34
44626	186383 ACCOUNTS_PAYA 8/16/2023 BLE	KAYLIE BAYLESS	809924 RECONCILED	8/31/2023	1,400.00
44664	186384 ACCOUNTS_PAYA 8/16/2023 BLE	ASSOCIATION OF PUBLIC TREASURERS	810020 RECONCILED	8/31/2023	159.00
44654	186385 ACCOUNTS_PAYA 8/16/2023 BLE	WINDOW ENERGY FILM	810136 RECONCILED	8/31/2023	5,476.25
44644	186386 ACCOUNTS_PAYA 8/16/2023 BLE	SOUTHERN COMPUTER	810286 RECONCILED	8/31/2023	2,443.20
44652	186387 ACCOUNTS_PAYA 8/16/2023 BLE	OFFICE 360	810289 RECONCILED	8/31/2023	3,312.17

Reference Number	Check Number Type	Date	Name	Vendor # Status	Reconcile Date Void Date	Amount
44642	186388 ACCOUNTS_PAYA BLE	8/16/2023	ALEX MCCROBY	810304 RECONCILED	8/31/2023	\$ 1,300.00
44656	186389 ACCOUNTS_PAYA BLE	8/16/2023	GRAHAM HARDERT	810305 RECONCILED	8/31/2023	500.00
44638	186390 ACCOUNTS_PAYA BLE	8/16/2023	MAHOGANY SANDERS	810306 RECONCILED	8/31/2023	600.00
44668	186391 ACCOUNTS_PAYA BLE	8/16/2023	MICAELA RUNION	810307 RECONCILED	8/31/2023	1,200.00
44671	186392 ACCOUNTS_PAYA BLE	8/16/2023	MICHELLE HORNING	810309 RECONCILED	8/31/2023	70.74
44679	186393 REFUND	8/17/2023	IRWIN; GARRETT	809976 RECONCILED	8/31/2023	1,150.00
44684	186394 ACCOUNTS_PAYA BLE	8/22/2023	THE CITY OF LEBANON	30840 RECONCILED	8/31/2023	47,885.65
44706	186395 ACCOUNTS_PAYA BLE	8/23/2023	Ace Hardware W.C.	802545 OUTSTANDING		333.58
44705	186396 ACCOUNTS_PAYA BLE	8/23/2023	ALCOR SUPPLY COMPANY	809425 RECONCILED	8/31/2023	2,895.40
44691	186397 ACCOUNTS_PAYA BLE	8/23/2023	AMAZON CAPITAL SERVICES	808695 RECONCILED	8/31/2023	12,176.89
44712	186398 ACCOUNTS_PAYA BLE	8/23/2023	ASCD	10097 RECONCILED	8/31/2023	89.00
44713	186399 ACCOUNTS_PAYA BLE	8/23/2023	ASHLEY SCHLERETH	810314 RECONCILED	8/31/2023	110.04
44739	186400 ACCOUNTS_PAYA BLE	8/23/2023	AVANT ASSESSMENT LLC	808813 OUTSTANDING		4,809.00
44740	186401 ACCOUNTS_PAYA BLE	8/23/2023	AWARDS OF EXCELLENCE	804212 OUTSTANDING		8.00
44734	186402 ACCOUNTS_PAYA BLE	8/23/2023	BARGER; HOLLY	808674 RECONCILED	8/31/2023	100.00
44687	186403 ACCOUNTS_PAYA BLE	8/23/2023	BETHESDA HEALTHCARE INC.	20453 RECONCILED	8/31/2023	4,542.00
44716	186404 ACCOUNTS_PAYA BLE	8/23/2023	BLUUM OF TEXAS LLC	810018 RECONCILED	8/31/2023	29,012.50
44746	186405 ACCOUNTS_PAYA BLE	8/23/2023	BSN SPORTS , LLC	20920 RECONCILED	8/31/2023	1,524.51
44724	186406 ACCOUNTS_PAYA BLE	8/23/2023	Buchert; Jamie	808958 RECONCILED	8/31/2023	6.45
44726	186407 ACCOUNTS_PAYA BLE	8/23/2023	BUTLER; SCOTT	21137 RECONCILED	8/31/2023	100.52
44693	186408 ACCOUNTS_PAYA BLE	8/23/2023	CAPITAL ONE	220900 RECONCILED	8/31/2023	787.72
44728	186409 ACCOUNTS_PAYA BLE	8/23/2023	CBTS	20563 RECONCILED	8/31/2023	33.60
44700	186410 ACCOUNTS_PAYA BLE	8/23/2023	CDW GOVERNMENT	30015 RECONCILED	8/31/2023	27,990.00

Reference Number C	Check Number Type Date	Name	Vendor # Status	Reconcile Date	Void Date Amount
		INC.			
44702	186411 ACCOUNTS_PAYA 8/23/2023 BLE	CHANGEPOINT LEARNING LLC	807721 OUTSTANDING		\$ 3,300.00
44736	186412 ACCOUNTS_PAYA 8/23/2023 BLE	CINCINNATI BELL	20566 RECONCILED	8/31/2023	457.62
44742	186413 ACCOUNTS_PAYA 8/23/2023 BLE	CINCINNATI BELL	802604 RECONCILED	8/31/2023	453.66
44732	186414 ACCOUNTS_PAYA 8/23/2023 BLE	CINCINNATI CENTER FOR AUTISM	808734 RECONCILED	8/31/2023	5,181.82
44757	186415 ACCOUNTS_PAYA 8/23/2023 BLE	COCA COLA BOTTLING CO.	807475 RECONCILED	8/31/2023	1,505.25
44709	186416 ACCOUNTS_PAYA 8/23/2023 BLE	CORE ESSENTIALS VALUES	808314 OUTSTANDING		295.00
44744	186417 ACCOUNTS_PAYA 8/23/2023 BLE	CREECH'S	31579 RECONCILED	8/31/2023	5,080.00
44689	186418 ACCOUNTS_PAYA 8/23/2023 BLE	DAVID LEGG ARRANGEMENTS	810290 RECONCILED	8/31/2023	800.00
44714	186419 ACCOUNTS_PAYA 8/23/2023 BLE	DEBRA-KUEMPEL	808405 RECONCILED	8/31/2023	12,402.00
44751	186420 ACCOUNTS_PAYA 8/23/2023 BLE	DID YOU KNOW PUBLISHING INC	808335 RECONCILED	8/31/2023	2,250.00
44737	186421 ACCOUNTS_PAYA 8/23/2023 BLE	DISCOVERY EDUCATION INC.	40510 OUTSTANDING		1,652.00
44717	186422 ACCOUNTS_PAYA 8/23/2023 BLE	E3 DIAGNOSTICS	70453 RECONCILED	8/31/2023	84.85
44760	186423 ACCOUNTS_PAYA 8/23/2023 BLE	ELLA SMITH	810291 RECONCILED	8/31/2023	30.00
44759	186424 ACCOUNTS_PAYA 8/23/2023 BLE	FIRST ADVANTAGE TAX	807093 RECONCILED	8/31/2023	240.00
44730	186425 ACCOUNTS_PAYA 8/23/2023 BLE	GORDON FOOD SERVICE	70449 RECONCILED	8/31/2023	13,488.64
44758	186426 ACCOUNTS_PAYA 8/23/2023 BLE	HODGES; ROB	80800 RECONCILED	8/31/2023	77.29
44704	186427 ACCOUNTS_PAYA 8/23/2023 BLE	INTERSTATE BILLING SERVICE INC	805667 RECONCILED	8/31/2023	887.42
44749	186428 ACCOUNTS_PAYA 8/23/2023 BLE	KEITH PANTLING	809109 RECONCILED	8/31/2023	3,000.00
44753	186429 ACCOUNTS_PAYA 8/23/2023 BLE	KING; CAELAN	809949 RECONCILED	8/31/2023	700.00
44743	186430 ACCOUNTS_PAYA 8/23/2023 BLE	KLETZLY; BETH	110410 RECONCILED	8/31/2023	1,320.50
44708	186431 ACCOUNTS_PAYA 8/23/2023 BLE	KLOSTERMAN BAKING COMPANY	803558 RECONCILED	8/31/2023	117.57
44754	186432 ACCOUNTS_PAYA 8/23/2023	KOENIG	808194 RECONCILED	8/31/2023	72.65

Reference Number Che	ck Number Type Date	Name	Vendor # Status	Reconcile Date Void Date	Amount
	BLE	EQUIPMENT			
44721	186433 ACCOUNTS_PAYA 8/23/2023 BLE	KOI AUTO PARTS	120430 RECONCILED	8/31/2023	\$ 723.10
44688	186434 ACCOUNTS_PAYA 8/23/2023 BLE	KROGER CO.	110545 RECONCILED	8/31/2023	35.94
44707	186435 ACCOUNTS_PAYA 8/23/2023 BLE	LAKESHORE LEARNING MATERIALS	120030 RECONCILED	8/31/2023	250.39
44733	186436 ACCOUNTS_PAYA 8/23/2023 BLE	MCGRAW-HILL SCHOOL EDUCATION	806332 RECONCILED	8/31/2023	1,716.97
44755	186437 ACCOUNTS_PAYA 8/23/2023 BLE	MCHALE, ERYN	807451 RECONCILED	8/31/2023	271.00
44698	186438 ACCOUNTS_PAYA 8/23/2023 BLE	MONTGOMERY COUNTY	131520 RECONCILED	8/31/2023	64,685.25
44731	186439 ACCOUNTS_PAYA 8/23/2023 BLE	O'CONNOR; LYDIA	192218 RECONCILED	8/31/2023	850.00
44741	186440 ACCOUNTS_PAYA 8/23/2023 BLE	OFFICE 360	810289 RECONCILED	8/31/2023	253.90
44723	186441 ACCOUNTS_PAYA 8/23/2023 BLE	OHIO CAT	808222 RECONCILED	8/31/2023	1,813.70
44718	186442 ACCOUNTS_PAYA 8/23/2023 BLE	OHIO DEPT OF AGRICULTURE	809585 RECONCILED	8/31/2023	35.00
44729	186443 ACCOUNTS_PAYA 8/23/2023 BLE	OSBA	610088 OUTSTANDING		615.00
44725	186444 ACCOUNTS_PAYA 8/23/2023 BLE	PATTERSON POPE	808185 RECONCILED	8/31/2023	316.73
44701	186445 ACCOUNTS_PAYA 8/23/2023 BLE	PHILLIPS SUPPLY CO.	160320 RECONCILED	8/31/2023	3,998.95
44694	186446 ACCOUNTS_PAYA 8/23/2023 BLE	PRC TECHNOLOGY GROUP LLC	807187 RECONCILED	8/31/2023	2,250.00
44696	186447 ACCOUNTS_PAYA 8/23/2023 BLE	PRODIGY BUILDING SOLUTIONS LLC	809773 RECONCILED	8/31/2023	523,971.00
44756	186448 ACCOUNTS_PAYA 8/23/2023 BLE	S & S WORLDWIDE, INC	802144 OUTSTANDING		41.98
44748	186449 ACCOUNTS_PAYA 8/23/2023 BLE	SCHOLASTIC INC.	802291 RECONCILED	8/31/2023	824.18
44747	186450 ACCOUNTS_PAYA 8/23/2023 BLE	SCHOOL HEALTH CORPORATION	190388 RECONCILED	8/31/2023	415.08
44695	186451 ACCOUNTS_PAYA 8/23/2023 BLE	SCHOOL SPECIALTY LLC	809420 OUTSTANDING		1,992.62
44686	186452 ACCOUNTS_PAYA 8/23/2023 BLE	SDBM LLC	810296 RECONCILED	8/31/2023	22,325.00
44710	186453 ACCOUNTS_PAYA 8/23/2023 BLE	Sheanshang, Anna	804782 RECONCILED	8/31/2023	310.00
44727	186454 ACCOUNTS_PAYA 8/23/2023	SILCO FIRE &	191013 RECONCILED	8/31/2023	419.50

Reference Number	Check Number Type	Date	Name	Vendor # Status	Reconcile Date Void Date	Amount
	BLE		SECURITY			
44711	186455 ACCOUNTS_PAYA BLE	8/23/2023	SIMPLE SOLUTIONS LEARNING INC.	809776 RECONCILED	8/31/2023	\$ 280.00
44719	186456 ACCOUNTS_PAYA BLE	8/23/2023	SKATEWAY DBA	809784 RECONCILED	8/31/2023	160.00
44745	186457 ACCOUNTS_PAYA BLE	8/23/2023	SKEETS HUMPHRIES	807413 OUTSTANDING		3,800.00
44690	186458 ACCOUNTS_PAYA BLE	8/23/2023	SPRINGBORO CITY SCHOOLS	191575 RECONCILED	8/31/2023	300.00
44715	186459 ACCOUNTS_PAYA BLE	8/23/2023	STERLING PAPER COMPANY	191837 RECONCILED	8/31/2023	2,985.85
44703	186460 ACCOUNTS_PAYA BLE	8/23/2023	SUNRISE COOPERATIVE INC.	807482 RECONCILED	8/31/2023	444.60
44722	186461 ACCOUNTS_PAYA BLE	8/23/2023	SYNCED UP PRODUCTS, LLC	810311 RECONCILED	8/31/2023	10,500.00
44692	186462 ACCOUNTS_PAYA BLE	8/23/2023	TINDERGLOW LLC	809229 RECONCILED	8/31/2023	8,000.00
44720	186463 ACCOUNTS_PAYA BLE	8/23/2023	TITAN TROPHIES & APPAREL LLC	810205 OUTSTANDING		135.00
44750	186464 ACCOUNTS_PAYA BLE	8/23/2023	TOWNE PEST CONTROL	200392 OUTSTANDING		375.00
44735	186465 ACCOUNTS_PAYA BLE	8/23/2023	TPRS BOOKS	809761 OUTSTANDING		99.00
44752	186466 ACCOUNTS_PAYA BLE	8/23/2023	TURPIN; LIBBY	611221 OUTSTANDING		35.00
44697	186467 ACCOUNTS_PAYA BLE	8/23/2023	U.S. BANK	50555 OUTSTANDING		2,334.64
44738	186468 ACCOUNTS_PAYA BLE	8/23/2023	W.R. HACKETT, INC.	804035 RECONCILED	8/31/2023	430.25
44699	186469 ACCOUNTS_PAYA BLE	8/23/2023	WARREN COUNTY ESC	230196 RECONCILED	8/31/2023	124,934.64
44685	186470 REFUND	8/22/2023	CHICK-FIL-A VOICE OF AMERICA	808822 OUTSTANDING		981.00
44677	186471 REFUND	8/16/2023	MICHELLE HUBER	810310 OUTSTANDING		29.15
44678	186472 REFUND	8/17/2023	STEELE; SARAH	810312 RECONCILED	8/31/2023	14.75
44762	186473 ACCOUNTS_PAYA BLE	8/23/2023	KRONOS SAASHR, INC.	810146 RECONCILED	8/31/2023	16,924.03
44761	186474 ACCOUNTS_PAYA BLE	8/23/2023	TEAMBUILDR LLC	810037 OUTSTANDING		1,200.00
44763	186475 ACCOUNTS_PAYA BLE	8/23/2023	WORLD RISK MANAGEMENT	809943 OUTSTANDING		11,917.00
44766	186476 REFUND	8/31/2023	AMBER ACUFF	810320 OUTSTANDING		21.75
44892	186477 REFUND	8/30/2023	MARIA GOMEZ	810324 OUTSTANDING		43.45

Reference Number	Check Number Type	Date	Name	Vendor # Status	Reconcile Date Void Date Amount
44765	186478 REFUND	8/31/2023	RACHEL MARCUS	810321 OUTSTANDING	\$ 25.00
44764	186479 REFUND	8/31/2023	TRACEY SCHAEFER	810317 OUTSTANDING	100.75
44854	186480 ACCOUNTS_PA BLE	AYA 8/30/2023	ACADEMIC THERAPY PUBLICATIONS	801895 OUTSTANDING	1,320.00
44820	186481 ACCOUNTS_PA BLE	YA 8/30/2023	Ace Hardware W.C.	802545 OUTSTANDING	189.95
44869	186482 ACCOUNTS_PA BLE	YA 8/30/2023	AFFORDABLE LANGUAGE SERVICES	809194 OUTSTANDING	687.75
44822	186483 ACCOUNTS_PA BLE	AYA 8/30/2023	ALCOR SUPPLY COMPANY	809425 OUTSTANDING	1,339.10
44814	186484 ACCOUNTS_PA BLE	YA 8/30/2023	AMAZON CAPITAL SERVICES	808695 OUTSTANDING	8,798.90
44867	186485 ACCOUNTS_PA BLE	AYA 8/30/2023	ATTAINMENT COMPANY INC.	90020 OUTSTANDING	94.00
44878	186486 ACCOUNTS_PA BLE	AYA 8/30/2023	AUER, CAMERON	807435 OUTSTANDING	850.00
44844	186487 ACCOUNTS_PA BLE	AYA 8/30/2023	AWARDS OF EXCELLENCE	804212 OUTSTANDING	28.00
44859	186488 ACCOUNTS_PA BLE	YA 8/30/2023	BEST DRIVE LLC	807700 OUTSTANDING	4,270.00
44884	186489 ACCOUNTS_PA BLE	AYA 8/30/2023	BLICK ART MATERIALS	20520 OUTSTANDING	74.06
44830	186490 ACCOUNTS_PA BLE	YA 8/30/2023	BOB PULTE CHEVROLET	160771 OUTSTANDING	23.03
44811	186491 ACCOUNTS_PA BLE	AYA 8/30/2023	BSN SPORTS , LLC	20920 OUTSTANDING	6,098.53
44890	186492 ACCOUNTS_PA BLE	AYA 8/30/2023	BUTLER CO. ESC	804648 OUTSTANDING	745.00
44835	186493 ACCOUNTS_PA BLE	AYA 8/30/2023	CAPITAL ONE	220900 OUTSTANDING	532.24
44861	186494 ACCOUNTS_PA BLE	AYA 8/30/2023	CHARD SNYDER & ASSOCIATES	806236 OUTSTANDING	1,103.00
44837	186495 ACCOUNTS_PA BLE	AYA 8/30/2023	CINCINNATI BELL	802718 OUTSTANDING	985.48
44808	186496 ACCOUNTS_PA BLE	AYA 8/30/2023	CINTAS	30810 OUTSTANDING	234.30
44823	186497 ACCOUNTS_PA BLE	AYA 8/30/2023	COCA COLA BOTTLING CO.	807475 OUTSTANDING	1,845.20
44882	186498 ACCOUNTS_PA BLE	AYA 8/30/2023	COLEMAN; JENNIFER	121078 OUTSTANDING	117.90
44865	186499 ACCOUNTS_PA BLE	AYA 8/30/2023	CONTINENTAL OFFICE	807112 OUTSTANDING	19,961.34
44843	186500 ACCOUNTS_PA BLE	AYA 8/30/2023	CORBITT GRAPHICS LLC	809124 OUTSTANDING	2,827.00

Reference Number	Check Number Type Date	Name	Vendor # Status	Reconcile Date Void Date Amount
44849	186501 ACCOUNTS_PAYA 8/30/2023 BLE	CORPORATE DOCUMENT SOLUTIONS	31381 OUTSTANDING	\$ 8,222.51
44891	186502 ACCOUNTS_PAYA 8/30/2023 BLE	CP-DBS, LLC	810145 OUTSTANDING	1,365.00
44876	186503 ACCOUNTS_PAYA 8/30/2023 BLE	CREECH'S	31579 OUTSTANDING	3,850.00
44862	186504 ACCOUNTS_PAYA 8/30/2023 BLE	CTL CORPORATION	806880 OUTSTANDING	5,750.00
44850	186505 ACCOUNTS_PAYA 8/30/2023 BLE	CULLIGAN	31760 OUTSTANDING	99.50
44871	186506 ACCOUNTS_PAYA 8/30/2023 BLE	DECKER EQUIPMENT	802906 OUTSTANDING	221.45
44875	186507 ACCOUNTS_PAYA 8/30/2023 BLE	DELL MARKETING L.P.	40323 OUTSTANDING	778.25
44864	186508 ACCOUNTS_PAYA 8/30/2023 BLE	ENABLING DEVICES	802151 OUTSTANDING	1,745.50
44807	186509 ACCOUNTS_PAYA 8/30/2023 BLE	FRAMBES; ANITA	808009 OUTSTANDING	238.59
44839	186510 ACCOUNTS_PAYA 8/30/2023 BLE	GHENT COMPANIES INC.	70260 OUTSTANDING	5,068.80
44845	186511 ACCOUNTS_PAYA 8/30/2023 BLE	GOPHER SPORT & STEM SUPPLIES	70430 OUTSTANDING	120.62
44818	186512 ACCOUNTS_PAYA 8/30/2023 BLE	GORDON FOOD SERVICE	70449 OUTSTANDING	6,443.45
44877	186513 ACCOUNTS_PAYA 8/30/2023 BLE	GRAINGER	804685 OUTSTANDING	95.90
44883	186514 ACCOUNTS_PAYA 8/30/2023 BLE	HAMILTON CITY SCHOOL DISTRICT	806123 OUTSTANDING	1,793.50
44852	186515 ACCOUNTS_PAYA 8/30/2023 BLE	HAMILTON COUNTY ESC	80138 OUTSTANDING	299.00
44828	186516 ACCOUNTS_PAYA 8/30/2023 BLE	HARRIS, SALLY	610847 OUTSTANDING	60.00
44860	186517 ACCOUNTS_PAYA 8/30/2023 BLE	HENRY SCHEIN INC.	801880 OUTSTANDING	336.24
44840	186518 ACCOUNTS_PAYA 8/30/2023 BLE	HERSHEY CREAMERY COMPANY	804945 OUTSTANDING	672.72
44799	186519 ACCOUNTS_PAYA 8/30/2023 BLE	HOME DEPOT CREDIT SERVICES	80907 OUTSTANDING	541.82
44846	186520 ACCOUNTS_PAYA 8/30/2023 BLE	HOUGHTON MIFFLIN	130125 OUTSTANDING	136.24
44816	186521 ACCOUNTS_PAYA 8/30/2023 BLE	HTG	807157 OUTSTANDING	7,288.20
44853	186522 ACCOUNTS_PAYA 8/30/2023	IBS OF OHIO	804243 OUTSTANDING	1,616.45

Reference Number Ch	neck Number Type Date	Name	Vendor # Status	Reconcile Date Void Date Amount
	BLE	RIVER VALLEY		
44841	186523 ACCOUNTS_PAYA 8/30/2023 BLE	INSTITUTE FOR MULTI-SENSORY	807144 OUTSTANDING	\$ 65.90
44803	186524 ACCOUNTS_PAYA 8/30/2023 BLE	INTERSTATE BILLING SERVICE INC	805667 OUTSTANDING	2,918.81
44855	186525 ACCOUNTS_PAYA 8/30/2023 BLE	J.W. PEPPER & SON INC.	802092 OUTSTANDING	2,417.06
44813	186526 ACCOUNTS_PAYA 8/30/2023 BLE	KEY BEHAVIOR SERVICES LLC	809982 VOID	8/30/2023 6,943.38
44874	186527 ACCOUNTS_PAYA 8/30/2023 BLE	KLETZLY; BETH	110410 OUTSTANDING	177.79
44826	186528 ACCOUNTS_PAYA 8/30/2023 BLE	KLOSTERMAN BAKING COMPANY	803558 OUTSTANDING	1,112.25
44881	186529 ACCOUNTS_PAYA 8/30/2023 BLE	KOCH REFRIGERATION CO.	110442 OUTSTANDING	177.00
44812	186530 ACCOUNTS_PAYA 8/30/2023 BLE	KOI AUTO PARTS	120430 OUTSTANDING	1,085.85
44866	186531 ACCOUNTS_PAYA 8/30/2023 BLE	KRIES; DANIELLE	110542 OUTSTANDING	67.82
44831	186532 ACCOUNTS_PAYA 8/30/2023 BLE	KROGER CO.	110545 OUTSTANDING	71.57
44868	186533 ACCOUNTS_PAYA 8/30/2023 BLE	LAMB; BETHANIE	120130 OUTSTANDING	95.96
44885	186534 ACCOUNTS_PAYA 8/30/2023 BLE	LCPO	802954 OUTSTANDING	2,067.89
44873	186535 ACCOUNTS_PAYA 8/30/2023 BLE	Lebanon Optimist Club	801894 OUTSTANDING	31.25
44888	186536 ACCOUNTS_PAYA 8/30/2023 BLE	LINSLEY; EMILY	120778 OUTSTANDING	305.00
44821	186537 ACCOUNTS_PAYA 8/30/2023 BLE	LOWE'S	121095 OUTSTANDING	66.48
44827	186538 ACCOUNTS_PAYA 8/30/2023 BLE	MATH STACKERS	810316 OUTSTANDING	1,034.00
44857	186539 ACCOUNTS_PAYA 8/30/2023 BLE	MCCARTY'S LANDSCAPING LLC	807845 OUTSTANDING	3,000.00
44817	186540 ACCOUNTS_PAYA 8/30/2023 BLE	MINUTEMAN PRESS	131320 OUTSTANDING	742.10
44887	186541 ACCOUNTS_PAYA 8/30/2023 BLE	MODERN LEASING	806608 OUTSTANDING	11,799.56
44842	186542 ACCOUNTS_PAYA 8/30/2023 BLE	MODERN OFFICE METHODS	131480 OUTSTANDING	559.00
44825	186543 ACCOUNTS_PAYA 8/30/2023 BLE	MORELAND; ROBERT	131605 OUTSTANDING	195.00
44801	186544 ACCOUNTS_PAYA 8/30/2023	NORWOOD	140470 OUTSTANDING	768.00

Reference Number Cl	neck Number Type Date	Name	Vendor # Status	Reconcile Date Void Date Amount
	BLE	HARDWARE & SUPPLY CO.		
44810	186545 ACCOUNTS_PAYA 8/30/2023 BLE	O'REILLY AUTO PARTS	808521 OUTSTANDING	\$ 685.65
44797	186546 ACCOUNTS_PAYA 8/30/2023 BLE	OFFICE 360	810289 OUTSTANDING	6,234.56
44798	186547 ACCOUNTS_PAYA 8/30/2023 BLE	OFFICE DEPOT, INC.	150080 OUTSTANDING	2,960.24
44836	186548 ACCOUNTS_PAYA 8/30/2023 BLE	OHSAA	802132 OUTSTANDING	200.00
44806	186549 ACCOUNTS_PAYA 8/30/2023 BLE	PATRIOT TEAM DISTRIBUTING INC	804196 OUTSTANDING	564.84
44802	186550 ACCOUNTS_PAYA 8/30/2023 BLE	PHILLIPS SUPPLY CO.	160320 OUTSTANDING	4,033.62
44856	186551 ACCOUNTS_PAYA 8/30/2023 BLE	PITNEY BOWES GLOBAL FINANCIAL	807881 OUTSTANDING	217.86
44880	186552 ACCOUNTS_PAYA 8/30/2023 BLE	PREMIER OCCUPATIONAL HEALTH	808251 OUTSTANDING	79.00
44833	186553 ACCOUNTS_PAYA 8/30/2023 BLE	REITER DAIRY	809091 OUTSTANDING	1,627.13
44886	186554 ACCOUNTS_PAYA 8/30/2023 BLE	RICE; BRENDA	180260 OUTSTANDING	60.00
44824	186555 ACCOUNTS_PAYA 8/30/2023 BLE	RIDDELL	180414 OUTSTANDING	539.04
44838	186556 ACCOUNTS_PAYA 8/30/2023 BLE	RUMPKE OF OHIO INC.	804873 OUTSTANDING	528.00
44848	186557 ACCOUNTS_PAYA 8/30/2023 BLE	S&S SCHOOL BUS SEATS AND PARTS	809582 OUTSTANDING	822.80
44796	186558 ACCOUNTS_PAYA 8/30/2023 BLE	SAFETY-KLEEN SYSTEMS INC.	804198 OUTSTANDING	738.74
44863	186559 ACCOUNTS_PAYA 8/30/2023 BLE	SAVVAS LEARNING COMPANY LLC	809092 OUTSTANDING	999.00
44815	186560 ACCOUNTS_PAYA 8/30/2023 BLE	STAPLES BUSINESS ADVANTAGE	804156 OUTSTANDING	1,971.75
44805	186561 ACCOUNTS_PAYA 8/30/2023 BLE	SUNRISE COOPERATIVE INC.	807482 OUTSTANDING	719.66
44809	186562 ACCOUNTS_PAYA 8/30/2023 BLE	TEACHER DIRECT	807245 OUTSTANDING	214.36
44870	186563 ACCOUNTS_PAYA 8/30/2023 BLE	THE BUILDING	809965 OUTSTANDING	350.00
44858	186564 ACCOUNTS_PAYA 8/30/2023 BLE	THOMAS; BETSY N.	200190 OUTSTANDING	349.94

Disbursement Summary Report

Reference Number	Check Number Type	Date	Name	Vendor #	Status	Reconcile Date	Void Date	Amount
44819	186565 ACCOUNTS_PAYA BLE	8/30/2023	TK ELEVATOR	807974 C	UTSTANDING			\$ 2,773.14
44889	186566 ACCOUNTS_PAYA BLE	8/30/2023	TYLER TECHNOLOGIES, INC.	802376 C	OUTSTANDING			700.00
44851	186567 ACCOUNTS_PAYA BLE	8/30/2023	U.S. BANK	50555 C	OUTSTANDING			615.91
44800	186568 ACCOUNTS_PAYA BLE	8/30/2023	UNIVERSAL ENVIRONMENTA L	808916 C	OUTSTANDING			100.00
44847	186569 ACCOUNTS_PAYA BLE	8/30/2023	W.C. STOREY & SON INC	220962 C	OUTSTANDING			488.40
44832	186570 ACCOUNTS_PAYA BLE	8/30/2023	W.R. HACKETT, INC.	804035 C	OUTSTANDING			2,908.35
44834	186571 ACCOUNTS_PAYA BLE	8/30/2023	WEATHERWAX; DAWN	809145 C	OUTSTANDING			500.00
44795	186572 ACCOUNTS_PAYA BLE	8/30/2023	WILSON LANGUAGE TRAINING	809633 C	OUTSTANDING			20,882.00
44872	186573 ACCOUNTS_PAYA BLE	8/30/2023	XAVIER UNIVERSITY	806225 C	OUTSTANDING			995.00
Grand Total								\$ 7.802.272.23

Grand Total

\$ 7,802,272.23

Lebanon City School District Bank Reconciliation August 31, 2023

BANK ACCOUNTS

LCNB - OPERATING ACCOUNT CHANGE FUNDS	\$18,587,337,58 \$60,00		
DRAGONFLY START UP DEPOSIT	\$8,268.00		
INVESTMENT ACCOUNTS			
STAR OHIO - GENERAL (33648) STAR OHIO - BOND RETIREMENT (33540) STAR OHIO - CAPITAL PROJECTS (34814) STAR OHIO - CAPITAL PROJECTS (34814) STAR OHIO - EXPENDABLE TRUST SCHOLARSHIPS (68988) STAR OHIO - NONEXPENDABLE TRUST SCHOLARSHIPS (68979) STAR OHIO - CONSTRUCTION RETAINAGE (76921) RED TREE INVESTMENT FUND HUNTINGTON MONEY MARKET - 1041007845 HUNTINGTON MONEY MARKET - 1041010751 HUNTINGTON - 0242 HUNTINGTON - MONEY MARKET GENERAL ACCOUNT (HCS021663) (NetXInvestor) HUNTINGTON - HCS 020095 (NetXInvestor) HUNTINGTON - HCS 020103 (NetXInvestor)	\$8,752,603.99 \$138,699,27 \$541,036.60 \$169,457.05 \$127,497.70 \$6,702.07 \$2,317,582.27 \$4,456,842.70 \$102,373,17 \$11,141,601.31 \$21,221.60 \$698.02 \$17,912,453.81		
TOTAL	\$54,284,435.14		
OUTSTANDING CHECKS			
O/S CHECKS - LCNB OPERATING	(\$282,637.99)		
BANK ADJUSTMENTS			
LCNB PAYROLL BANK ACCT - INTEREST TO BE TRANSFERRED TO OPERATING ACCT	3.46		
DEPOSITS IN TRANSIT Account Analysis Charge from Payroll (July)	(\$60.64)		
ADJUSTED BANK BALANCE	\$54,001,739.97	•	
BOOK BALANCE / ADJUSTMENTS			
BOOK BALANCE	54,011,262.60		(\$0.00)
Returned Duplicate Check #180838 Returned Duplicate Check #180720 Check deposited before stop payment #182170 (voided in system) Payschools receipt post and bank deposit do not match Food Service Receipts Receipt 8/11/23 Payschool receipts in bank, not on GL Payschool receipts on books, not deposited	(\$26,327.25) (\$132.21) (\$52.70) \$9.00 \$6,762.41 \$749.17 \$10,292.95 (\$824.00)		
ADJUSTED BOOK BALANCE	\$54,001,739.97	↓	
TIES TO FUND BALANCE ON CAS	H SUMMARY REPORT		
Reviewed By: Karen Errin	Date: 9/13/23		

Lebanon City School District Payroll Reconciliation August 31, 2023

LCNB Payroll Account - Current Balance	38,968.98
Outstanding Checks	
O/S Checks - LCNB Payroll	(39,049.59)
Deposits in Transit	
Transfer from Operating Account to Cover Account Analysis Charge (June)	60.64
Adjusted Bank Balance	(19.97)
Adjustments	
Interest for August	(3.46)
Refund of SERS for Nicholas Hummel (Processed in June, paid to SERS in July)	(0.30)
Transfer for K. Bush (Board Medicare)	(0.86)
Overpayment of Lebanon City tax - to be corrected in September	0.30
Life insurance payment - K. Bush	6.41
OAPSE payment - K Bush	17.88
Adjusted Balance	0.00

Reconciliation Reviewed By: Karen Erri

Lebanon City School District Investment Report For the Month Ending August 31, 2023

			Coupon	Maturity	Purchase	Yield to	Days to	Market
Туре	Issuer	Cost	Rate	Date	Date	Maturity	Maturity	Value
FHLB Note (3130APXH3)	Red Tree Investments	135,000.00	0.80%	11/27/2023	11/29/2021	2.00%	88	133,446.73
FHLM Note (3137EAFA2)	Red Tree Investments	99,868.00	0.25%	12/4/2023	3/5/2021	0.30%	95	98,579.22
FHLM Note (3130ATBL0)	Red Tree Investments	59,959.74	3.63%	12/8/2023	9/8/2022	3.68%	99	59,662.22
FHLB Note (3130ALSG0)	Red Tree Investments	64,909.65	0.25%	3/8/2024	5/24/2021	0.30%	190	63,248.02
FHLB Note (313ATUQ8)	Red Tree Investments	99,856.00	4.88%	3/8/2024	12/28/2022	1.13%	190	99,653.99
FHLB Note (3130APH65)	Red Tree Investments	105,000.00	0.61%	10/25/2024	10/25/2021	0.61%	421	99,426.74
FHLB Note (3130APQ81)	Red Tree Investments	100,000.00	1.00%	11/8/2024	11/8/2021	2.89%	435	94,903.20
FHLM Note (3134GWZV1)	Red Tree Investments	95,000.00	0.65%	10/22/2025	10/23/2020	0.65%	783	86,572.36
FHLM Note (3133EPBJ3)	Red Tree Investments	99,568.00	4.53%	2/23/2026	2/23/2023	2.77%	907	99,568.00
FHLM Note (3134GYUN0)	Red Tree Investments	110,000.00	5.65%	6/28/2027	6/28/2023	3.53%	1,397	109,002.29
FHLB Note (3130ALKB9)	Red Tree Investments	90,000.00	0.75%	3/17/2026	3/17/2021	1.09%	929	82,392.74
US Treasury Note (91282CAW1)	Red Tree Investments	129,258.59	0.25%	11/15/2023	11/15/2021	1.95%	76	128,628.91
US Treasury Note (91282CBE0)	Red Tree Investments	158,562.50	0.13%	1/15/2024	10/25/2021	0.53%	137	156,931.25
US Treasury Note (9128283P3)	Red Tree Investments	78,968.75	2.25%	12/31/2024	4/21/2022	2.75%	488	76,981.25
Certificate of Deposit (15131XFF9)	Red Tree Investments	99,900.00	4.55%	1/31/2025	1/31/2023	1.89%	519	98,588.79
Certificate of Deposit (856285TF8)	Red Tree Investments	247,132.00	1.60%	4/29/2025	4/29/2020	4.80%	607	232,773.26
Commerical Paper (13608BZ72)	Red Tree Investments	105,536.84	0.00%	12/7/2023	3/13/2023	5.66%	98	108,391.36
Commerical Paper (62479LAK1)	Red Tree Investments	110,531.10	0.00%	1/19/2024	4/26/2023	5.43%	141	112,487.48
Commerical Paper (78009ACK8)	Red Tree Investments	110,309.53	0.00%	3/19/2024	6/27/2023	5.75%	201	111,403.60
Commerical Paper (89119ACR7)	Red Tree Investments	105,404.75	0.00%	3/25/2024	6/29/2023	5.81%	207	106,480.77
Commerical Paper (63873JEH9)	Red Tree Investments	105,424.06	0.00%	5/17/2024	8/25/2023	5.08%	260	105,508.15
Money Market (USBMMF)	Red Tree Investments	8,447.69	0.01%	8/31/2023	8/30/2023	2.83%	-	7,392.76
Money Market	Star Ohio General Fund	8,752,603.99	0.15%	8/31/2023	8/30/2023	0.15%	-	8,752,603.99
Money Market	Star Ohio Bond Retirement	138,699.27	0.15%	8/31/2023	8/30/2023	0.15%	-	138,699.27
Money Market	Star Ohio Capital Projects	541,036.60	0.15%	8/31/2023	8/30/2023	0.15%	-	541,036.60
Money Market	Star Ohio Expendable Trust Scholarships	169,457.05	0.15%	8/31/2023	8/30/2023	0.15%	-	169,457.05
Money Market	Star Ohio Nonexpendable Trust Scholarships	127,497.70	0.15%	8/31/2023	8/30/2023	0.15%	-	127,497.70
Money Market	Star Ohio Contruction Retainage	6,702.07	0.15%	8/31/2023	8/30/2023	0.15%	-	6,702.07
MMAX (1041010751)	Huntington National Bank	99,439.02	0.02%	8/31/2023	8/30/2023	0.02%	-	102,373.17
MMAX (1041007845)	Huntington National Bank	4,329,104.09	0.02%	8/31/2023	8/30/2023	0.02%	-	4,456,842.70
Money Market (HCS-020103)	Huntington National Bank	331,308.06	0.03%	8/31/2023	8/30/2023	0.03%		63,710.01
Commercial Paper	Huntington National Bank	10,506,360.14	0.00%	various	various	0.00%		11,260,887.15
Certificates of Deposit	Huntington National Bank	1,750,000.00	various	various	various	various	-	1,729,430.00
FHLB Bond (3130ALRR7)	Huntington National Bank	1,000,000.00	1.00%	1/15/2026	10/28/2021	1.00%	868	910,910.00
FHLB Consolidated Bond (3130APHG3)	Huntington National Bank	998,846.85	0.61%	9/26/2024	10/26/2021	0.61%	392	950,060.00
FHLB Consolidated Bond (3130APJZ9)	Huntington National Bank	1,000,000.00	1.20%	10/28/2026	10/28/2021	1.20%	1,154	895,390.00
FHLB Consolidated Bond (3130APKH7)	Huntington National Bank	1,000,000.00	0.70%	10/28/2024	10/28/2021	0.70%	424	947,630.00

Lebanon City School District Interest Income for Month Ending August 31, 2023

Fund Name	Fund Number	 Fund Balance	% of Total Fund Balance	Iı	nterest to be Allocated	Int	erest to Post
General Fund	001	\$ 35,589,443.56	89.35%	\$	45,861.12	\$	40,978.85
Lebanon Athletics Facilities PI	003-9008	\$ 2,595,181.02	6.52%	\$	45,861.12	\$	2,988.18
Construction Fund	003-9000	\$ 45,309.84	0.11%	\$	45,861.12	\$	52.17
Food Service Fund	006	\$ 755,902.05	1.90%	\$	45,861.12	\$	870.37
Classroom Facilities Maint. Fund	034-0000	\$ 711,936.66	1.79%	\$	45,861.12	\$	819.75
St. Francis Fund	401-9024	\$ 37,293.08	0.09%	\$	45,861.12	\$	42.94
LUMK Fund	401-9124	\$ 1,778.22	0.00%	\$	45,861.12	\$	2.05
Lebanon Christian Fund	401-9224	\$ 92,755.12	0.23%	\$	45,861.12	\$	106.80
		\$ 39,829,599.55	100.00%			\$	45,861.11
Classroom Facilities LFI Share	004-9003	\$ -	0.00%	\$	65,447.20	\$	-
Classroom Facilities Fund State Share	010-9900	\$ -	0.00%	\$	65,447.20	\$	-
Classroom Facilities Fund Local Share	010-9901	\$ 1,101,522.14	100.00%	\$	65,447.20	\$	65,447.20
		\$ 1,101,522.14	100.00%			\$	65,447.20
Expendable Trust Accounts							
Administration Scholarship	007-9003	\$ 1,433.97	5.83%	\$	784.69	\$	45.78
Dennis Jeffery Scholarship	007-9006	\$ 316.36	1.29%	\$	784.69	\$	10.10
Jarod Bennett Scholarship	007-9009	\$ 594.04	2.42%	\$	784.69	\$	18.97
Donald L. Palmer Scholarship	007-9013	\$ 8,714.89	35.46%	\$	784.69	\$	278.23
Diversity/Achievement Scholarship	007-9017	\$ 543.92	2.21%	\$	784.69	\$	17.37
Gloria Taylor Memorial Scholarship	007-9019	\$ 12,738.52	51.83%	\$	784.69	\$	406.69
Molly McCool Scholarship	007-9100	\$ 236.82	0.96%	\$	784.69	\$	7.56
		\$ 24,578.52	100.00%			\$	784.70
Non-Expendable Trust Accounts							
Louisa Wright Scholarship	008-0000	\$ 15,347.58	12.09%	\$	590.39	\$	71.40
Michael Rourke Scholarship	008-9001	\$ 3,510.72	2.77%	\$	590.39	\$	16.33
Peoples Friends of Academics	008-9002	\$ 101,355.33	79.87%	\$	590.39	\$	471.52
Ron Lefeber Scholarship	008-9004	\$ 6,693.67	5.27%	\$	590.39	\$	31.14
		\$ 126,907.30	100.00%			\$	590.39
Bond Retirement Fund	002	\$ 9,422,449.32				\$	642.26
PI Fund	003-9099	\$ 2,879,836.87				\$	2,505.33
		\$ 53,384,893.70				\$	3,147.59
				Grar	nd Total Interest	\$	115,830.99